# **KILMARTIN GROVE** Kilmartin

Love where you live





Glenveagh is pleased to introduce Kilmartin Grove, a striking new collection of beautifully designed family homes only a stone's throw away from the hustle and bustle of Dublin's city centre.

Kilmartin Grove perfectly combines modern, stylish living in the leafy surroundings of northwest county Dublin, with a well-established sense of community.

That's what makes it ideal for anyone looking to put down roots of their own.



**LOVE A PLACE OF YOUR OWN LIVE CONNECTED TO** YOUR COMMUNITY


Illustrative purposes only.

# **LOVE SPACE TO** UNWIND **LIVE TO SHAPE THAT SPACE**

The interior of every Kilmartin Grove home is built with you in mind. Whether you want space for the kids to play, a place to work from or more room to entertain friends, each home offers all the flexibility you will need.

#### The comfort you want, how you want it

Space and light help you to bring the plans for your home to life. Our designers factor in real furniture sizes into each home's layout to make furnishing your home to your taste a far easier process.





### LOVE THE FUTURE OF COMFORT LIVE WITH EFFICIENT TECHNOLOGIES

The efficiency of a home isn't something that's just felt in your back pocket, but through the comfort and warmth you experience every day. All Glenveagh homes are built using modern construction techniques and technology that benefits you, the owner.

Our homes are built to be energy efficient to a minimum A-rating on the BER scale, with the highest standards of insulation and airtightness in all our properties.





#### What do homes of the future look like?

We're building the homes of tomorrow, today. We incorporate sustainable and renewable technology to reduce the carbon footprint of your home, not only in how it's built, but in how you experience it from the day you move in. Developments in solar technology will mean that your home can generate its own energy, and in the future even contribute back to the national grid!

#### Thermal comfort

Efficiency and sustainability isn't simply about generating heat or the energy you use in your home; it's about retaining it and keeping it in. Your home is completely wrapped using the very latest underfloor, wall and attic insulation technology, making it perform thermally to the highest standards. Glenveagh homes are also designed to the highest possible standards in terms of airtightness and indoor air quality through carefully installed impermeable membranes and carefully designed ventilation systems.

#### How a heat pump works for your home

A heat pump costs a lot less to run than gas or oil, and is a far more efficient way to heat a home.

A heat pump system draws heat from different sources: air, water or the ground. The heat generated is then distributed throughout the home, and because your home is airtight and uses better insulation it takes less energy to create a comfortable space.

#### **Pre-wiring for electric vehicles**

Even if your current car isn't an electric or hybrid model, you may decide to switch in the future. That's why provisions for the installation of an electric vehicle charge point are made where applicable, so your home is ready when you make the move to electric driving.

#### Solar PV panels make a big difference

The latest solar panel technology can make a big difference to your home. Not simply in terms of sustainability but in cost savings too. By capturing natural light from the sun, photovoltaic panels on the roof of your home offer an environmentally friendly way to power your TV, kettle or toaster or Electric Vehicle!



# ALL INTERESTS, ALL COVERED, ALL NEARBY.

Conveniently located close to Dublin City Centre, Kilmartin Grove offers quick access to extensive amenities, from shopping to dining out and from sport to social activities for all ages.

Kilmartin Grove is a stone's throw from the Blanchardstown Centre which offers an extensive shopping and leisure experience. It's home to over 180 stores, 3 retail parks, 25 Restaurants, the renowned Draíocht Arts Centre and Theatre, along with the Odeon Cinema, making it one of Ireland's largest shopping areas.

So, whether exploring the villages of north county Dublin, popping the gladrags on for a day at Fairyhouse, or dropping over to Blanch for retail therapy, virtually everything you need is on your doorstep.



### LOVE ADVENTURE AT EVERY TURN LIVE TO MAKE LASTING MEMORIES

Kilmartin Grove offers a wealth of family friendly activities.

Dublin's Phoenix Park with its host of recreational activities including Dublin Zoo, is the largest urban park in the country and facilitates over two thousand sporting and recreational events annually.



### A COMMUNITY READY FOR SCHOOL, WORK AND PLAY TIME

Kilmartin and the surrounding area offers plenty by way of education, with schools available for children of all ages close to Kilmartin Grove. There are a range of school types too, including Gaelscoileanna and Educate Together options, alongside numerous other secondary, primary, Montessori choices located around Dublin 15.

#### Here's a look at where your kids could get the best in education:

- Le Chéile Secondary School Abbotstown
- St Luke's National School and Tyrrelstown Educate
- Together National School
- FAI Abbotstown

Third Level education within the local area include Technological University of Dublin — Blanchardstown Campus.

Sport Ireland — the home of Irish sport for all types, with diverse sporting facilities, from the little ones learning to the high-performance athletes leading and those of us still working on it, whether young, old, solo, or together.

As you'd expect, there are plenty of ways to enjoy the sporting and outdoor side of life in Kilmartin. In fact, you're spoiled for choice with the selection of football, rugby and GAA clubs, not to mention the National Aquatic Centre only 5km away.

Kilmartin Grove is also well located for golfing enthusiasts with four 18 hole golf clubs in the vicinity.



## LOVE STRONG COMMUNITIES LIVE TO MAKE A DIFFERENCE

#### We aim to enrich the lives of those who live in our communities.

We take pride in our place in local communities. That's why we're determined to play an active, meaningful role in the areas wherever we build, through substantial local investment and support for the people who live there.

Our approach is about building sustainably for every community for the future.

We support countless initiatives throughout every community we build – from providing recreational areas, green spaces, playgrounds and cycle tracks for residents, to charitable supports that make a difference in our wider communities.

We're committed to adding lasting value to our communities, through Community Planting Days, pop-up Christmas Events, and supporting Ardmore Rovers. We're particularly proud of our partnership activities with schools through safety talks and bringing Nature Hero Awards to local schools.





### **EVERYWHERE IS ACCESSIBLE** WHEN YOU'RE IN THE **CENTRE OF THINGS**

Kilmartin Grove connects you to it all, conveniently located just a short drive from Dublin centre.

For commuters, the M3, M50, M1 and N2 road links are just minutes away. Regular bus routes to the City Centre also mean that you can enjoy a stress-free daily commute.



National Aquatic Centre	8 minutes
Blanchardstown SC	10 minutes
Phoenix Park	12 minutes
Dublin Airport	16 minutes
Dublin City	18 minutes



Nearby Bus Routes

Blanchardstown Centre to Baggot St. 37 Damastown to Burlington Road 38/38A Ongar to Burlington Road 39/39A Broombridge Luas to Tyrrelstown 40E Blanchardstown SC to Carlton Hotel 238






Bedrooms and bathrooms in Kilmartin Grove are generously sized with a high-level finish to give that luxury feel to your home.

# REST EASY, YOU'RE HOME.

20

00



# BUILT TO A STANDARD YOU CAN TRUST

#### **External Features**

- · Maintenance-free exteriors.
- Tasteful mix of brick and / or render.
- PVC fascia, gutters and downpipes.
- Composite front doors with secure locking system.

#### Gardens

• Seeded gardens.

#### **Internal Finishes**

- Walls and ceilings painted in Fleetwood Wevet Vinyl Matt throughout.
- Quality interior joinery to include painted doors and contemporary skirting and architraves finished in an off-white satin paint.

#### Electrical & Heating

- Generous lighting, power points and switches.
- Smoke and heat detectors fitted as standard.
- TV connection in living, kitchen and master bedroom.
- A-rated condensing Heat Pump heating system which is thermostatically controlled to maximise your comfort.
- Provisions for the installation of a car charging point where applicable.

#### Kitchen

- Superb modern kitchen with soft close doors.
- All kitchens are fitted with an upstand.

#### Bathroom & Ensuite

- Stylish contemporary bathroom, ensuite and guest WC with elegant sanitary ware.
- Beautiful taps, shower heads & bath fittings.

#### Windows & Doors

- uPVC double glazed A-rated windows.
- French two-tone double doors to back garden where applicable.

#### Wardrobes

• Shaker-style fitted wardrobes in the master bedroom.

#### **Energy Efficiency**

- All homes are A-rated and incorporate sustainable and renewable technology resulting in lower energy costs.
- High level of insulation incorporated in floors, walls and roofs.
- All houses are constructed to provide a high level of airtightness in order to retain heat.

#### Guarantee

 Each Kilmartin Grove home is covered by a 10 year structural guarantee.

# HELP-TO-BUY SCHEME

The Help-To-Buy scheme is designed to help first-time buyers overcome the hurdle of getting your deposit together.

The Help-To-Buy scheme is a tax rebate scheme for first-time homebuyers, provided by the Irish Government. With it, you can get 10% of the purchase price or up to a maximum of €30,000 towards your deposit for a new-build house or apartment.

Help-to-Buy cannot be used to purchase previously owned or second-hand homes.

See how the Help-To-Buy Scheme can make your new Glenveagh home more achievable, visit glenveagh.ie or revenue.ie

# **FIRST HOME SCHEME**

Glenveagh support the First Home Scheme, which is funded by the Government of Ireland in partnership with participating lenders.

If you qualify and avail of the First Home Scheme, the State and participating lenders will provide up to 30% of the market value of your new home, in return for the same percentage share in equity of the property. It allows eligible first-time buyers, bridge the gap between the deposit, mortgage and the purchase price of a new build home. The amount of funding that you qualify for depends on where the new home is located and whether it's a house or an apartment.

For more information about the First Home Scheme visit glenveagh.ie or firsthomescheme.ie





# A +

#### How the Help-to-Buy Scheme & First Home Scheme work together.

Emmet and Lisa, both first time buyers are eager to get the keys to a new Glenveagh home, listed at €475,000.

Emmet and Lisa's joint salary: €83.125

Maximum mortgage available to them

4 x their salary

Their deposit

€30,000 successful Help-to-Buy + €17,500 savings

Shortfall

Made up by the First Home scheme taking a 20% share in the property

Emmet and Lisa's new Glenveagh home

For more details on both schemes, visit glenveagh.ie

€332,500

€47,500

€95,000

€475,000

#### **Schools**

- Le Chéile Secondary School
  St. Luke's National School
  Tyrrelstown Educate Together N.S.
  Powerstown Educate Together N.S.
  Gaelscoil An Chuilinn
- Technological University Blanchardstown

#### Shopping

- 1 Supervalu
- 2 Lidl
- 3 Blanchardstown Shopping Centre

#### **Sport**

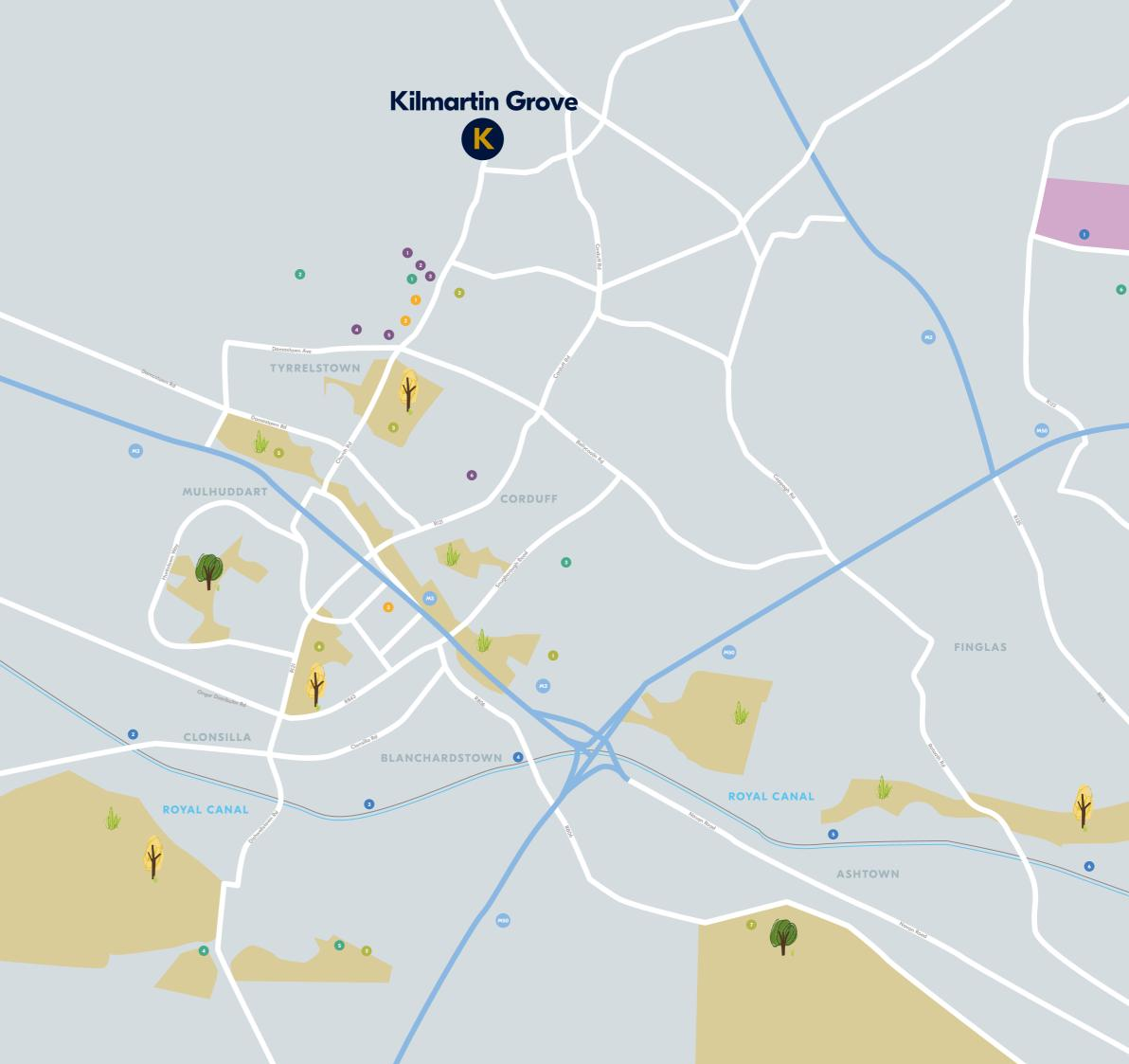
- 1 Tyrrelstown GAA Club
- 2 Tyrrelstown FC
- 3 National Aquatic Centre
- 4 Hermitage Golf Club
- 5 Castleknock Golf Club
- 6 Silloge Park Golf Club

#### Transport

Dublin Airport
 Hansfield Station
 Clonsilla Station
 Coolmine Station
 Navan RD. Parkway Station
 Ashtown Parkway Station
 Broomsbridge Station/Luas Depot

#### **Places of Interest**

- Connolly Hospital
  Carlton Hotel
  Castleknock Hotel
  Lady's Well Park
  Tolka Valley Park
  Millenium Park
- 7 Phoenix Park



### **HOUSE STYLES**

#### Apartments & Duplexes

The Bramble
 1 Bed Duplex Apartment
 50 sqm | 538 sqft

The Cherry
 1 Bed Maisonette
 56 - 68 sqm | 603 - 732 sqft

The Laurel
 3 Bed Duplex
 110 sqm | 1,184 sqft

#### 2 Bed Homes

The Juniper
 2 Bed Mid & End Terrace Bungalow
 65.6 sqm | 706 sqft

The Willow 2 Bed Mid End Terrace 73.6 sqm | 792 sqft

The Whitethorn
 2 Bed End Terrace Bungalow
 81.7 sqm | 879 sqft

#### 3 Bed Homes

The Poplar
 3 Bed End Terrace
 91.92 sqm | 989 sqft

The Beech
 3 Bed End Terrace
 102.4 sqm | 1,103 sqft

The Larch
 3 Bed Semi Detached
 104.02 sqm | 1,120 sqft

The Birch
 3 Bed Semi Detached
 104.02 sqm | 1,120 sqft

The Sycamore
 3 Bed Semi-Detached | Mid End Terrace
 106.6 - 106.7 sqm | 1,147 - 1,149 sqft

#### 4 Bed Homes

The Oak
 4 Bed Semi-Detached
 152.09 sqm | 1,637 sqft

#### The Elm

4 Bed Semi-Detached 156.07 sqm | 1,680 sqft

### KILMARTIN GROVE

TYRRELSTOWN CRICKET CLUB GROUND

200



Ø

0

Plans and dimensions are indicative only and subject to change. Glenveagh Homes Ltd may alter the layout, building style, landscape and spec without notice. The finished home may therefore vary from the information provided.

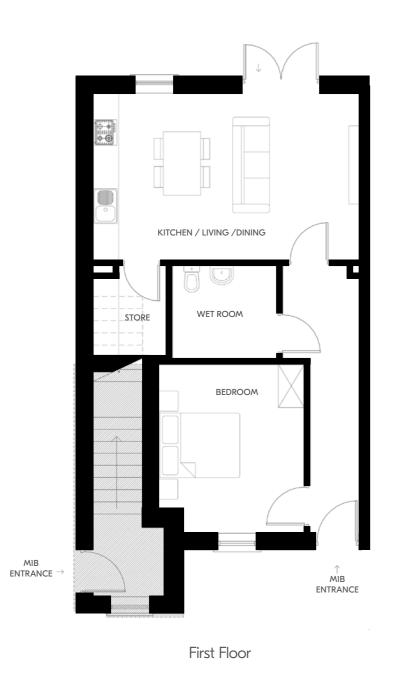
> KILMARTIN GROVE EXISTING DEVELOPMENT



1 Bed Maisonette 56 - 68 sqm | 603 - 732 sqft

### THE WILLOW

2 Bed Mid End Terrace 73.6 sqm | 792 sqft

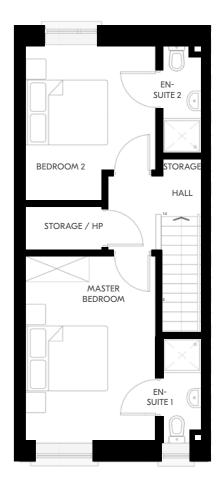


Ground Floor

Plans and dimensions are indicative only and subject to change. Glenveagh Homes Ltd may alter the layout, building style, landscape and spec without notice. The finished home may therefore vary from the information provided.

For illustrative purposes.

Plans and dimensions are indicative only and subject to change. Glenveagh Homes Ltd may alter the layout, building style, landscape and spec without notice. The finished home may therefore vary from the information provided.



First Floor

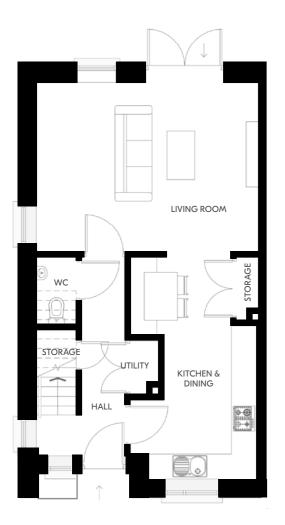
For illustrative purposes.

### THE POPLAR

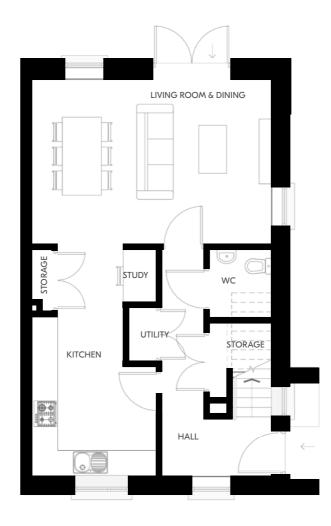
3 Bed End Terrace 91.92 sqm | 989 sqft

### THE BEECH

3 Bed End Terrace 102.4 sqm | 1,103 sqft







Ground Floor

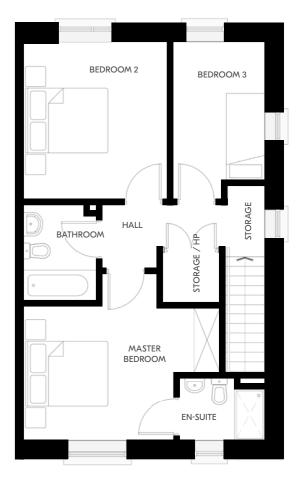
First Floor

Ground Floor

Plans and dimensions are indicative only and subject to change. Glenveagh Homes Ltd may alter the layout, building style, landscape and spec without notice. The finished home may therefore vary from the information provided.

For illustrative purposes.

32 | 33 Love Kilmartin. Live Kilmartin Grove.



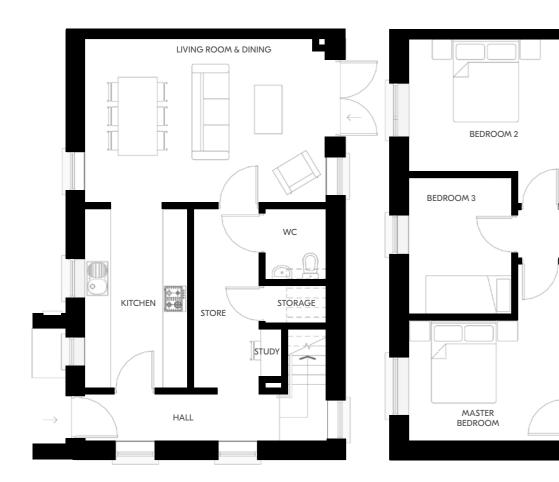
First Floor

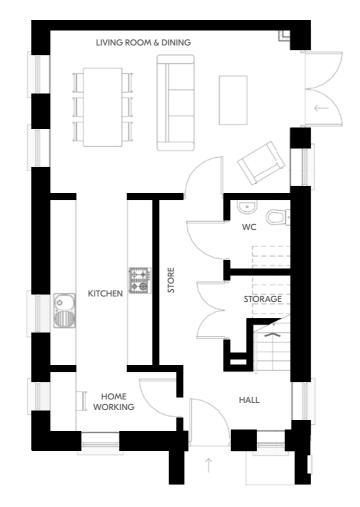


3 Bed Semi Detached 104.02 sqm | 1,120 sqft

### THE LARCH

3 Bed Semi Detached 104.02 sqm | 1,120 sqft





Ground Floor

First Floor

Ground Floor

Plans and dimensions are indicative only and subject to change. Glenveagh Homes Ltd may alter the layout, building style, landscape and spec without notice. The finished home may therefore vary from the information provided.

For illustrative purposes.

BATHROOM

₽

EN-SUITE

HALL

Plans and dimensions are indicative only and subject to change. Glenveagh Homes Ltd may alter the layout, building style, landscape and spec without notice. The finished home may therefore vary from the information provided.

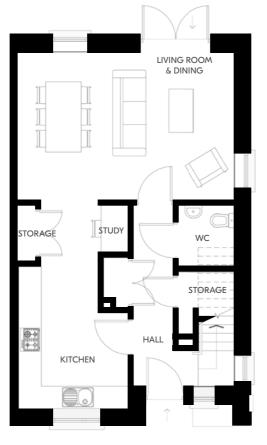


First Floor

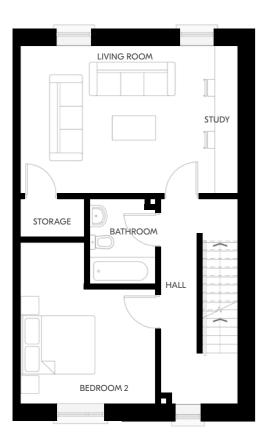
For illustrative purposes.

### THE OAK

4 Bed Semi-Detached 152.09 sqm | 1,637 sqft



Ground Floor



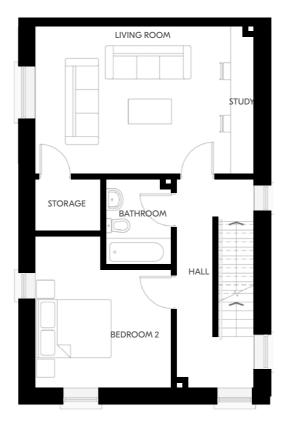
First Floor



Second Floor

THE ELM

4 Bed Semi-Detached 156.07 sqm | 1,680 sqft

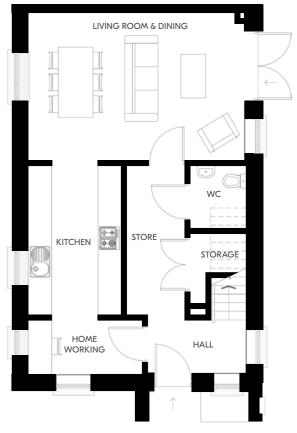




Plans and dimensions are indicative only and subject to change. Glenveagh Homes Ltd may alter the layout, building style, landscape and spec without notice. The finished home may therefore vary from the information provided.

Plans and dimensions are indicative only and subject to change. Glenveagh Homes Ltd may alter the layout, building style, landscape and spec without notice. The finished home may therefore vary from the information provided.

For illustrative purposes.



Ground Floor



Second Floor



Selling agent Knight Frank 01 634 2466 PSRA Licence: 001880

Developer: Glenveagh Homes Architect: AKM

The information in this document including any plans, descriptions, images, specifications or dimensions in it or separately provided or communicated to prospective buyers is indicative and intended to act as a guide only. Any such information, plans, descriptions, images, specifications or dimensions (including any information or details which may be given verbally) should not be relied upon as the basis for any offer or contract and do not constitute any statement of fact or any representation or warranty. Any plans given are not to scale. Any measurements/areas are estimates only and may vary. Prospective buyers are responsible for making their own enquiries and satisfying themselves, by inspection or otherwise as to the correctness of each of the statements in this document. Glenveagh Homes Ltd may make changes to design, features, finishes and specifications. The finished home may therefore vary from the information provided. Information about transport and local amenities is provided as a guide only and may be subject to change. Please refer to your contract pack (if applicable) for further information on anything not covered by this document. Glenveagh Homes Ltd does not authorise the Agent(s) or its staff to make or give any representation or warranty in respect of this development. All statements contained in this document are made without responsibility on the part of Glenveagh Homes Ltd.









