# HEREFORD PARK Leixlip

Love where you live

Glenveagh Home of the new.



Glenveagh is pleased to introduce Hereford Park, a striking new collection of beautifully designed homes only a stone's throw from the historical town of Leixlip.


Hereford Park embodies modern, stylish living in the fresh surroundings of north-east County Kildare - a warm, welcoming and well-established area famed for its sense of community. That's what makes it ideal for anyone looking to put down roots of their own.



# <section-header>

The second





# EVERYWHERE IS ACCESSIBLE WHEN YOU'RE IN THE CENTRE OF THINGS

Hereford Park connects you to it all, conveniently located just a short drive from Dublin, Maynooth and Naas, while the M50, M1, M7, N4, and N7 road links are minutes away. For commuters, regular bus and trains serve Dublin City Centre so you can enjoy a

For commuters, regular bus and trains serve Dubl stress-free daily commute.

#### 

Leixlip Castle	4	minutes
St Catherine's Park	6	minutes
Weston Airport	7	minutes
Phoenix Park	20	minutes
Dublin Airport	24	minutes
Dublin City	24	minutes

#### 

#### Nearby Bus Routes

Leixlip Intel $\rightarrow$ Ringsend Road	52
$Maynooth \rightarrow Ringsend \; Road$	C3
$Maynooth \rightarrow Ringsend Road$	C4
River Forest $\rightarrow$ Hazelhatch Station	L58
River Forest $\rightarrow$ Red Cow Luas	L54

#### jõ

#### **Nearby Train Stations**

Leixlip Louisa Bridge Station Leixlip Confey Train Station 4 min drive 7 min drive



# LOVE ADVENTURE AT EVERY TURN LIVE TO MAKE LASTING MEMORIES

#### Hereford Park offers a wealth of family friendly activities close by.

Leixlip Castle is spectacular in its setting sitting on a breathtaking lawn leading to the picturesque walled garden, conservatory and temple - all enclosed by beautifully crafted iron gates. Enjoy weekend walks around the historical grounds before taking in a tour of the castle. Soak up the history of the Front Hall, Dining Room and Library where you'll find must-see original 17th and 18th century furnishings, plasterwork and tapestries.



ALKS.


1.10

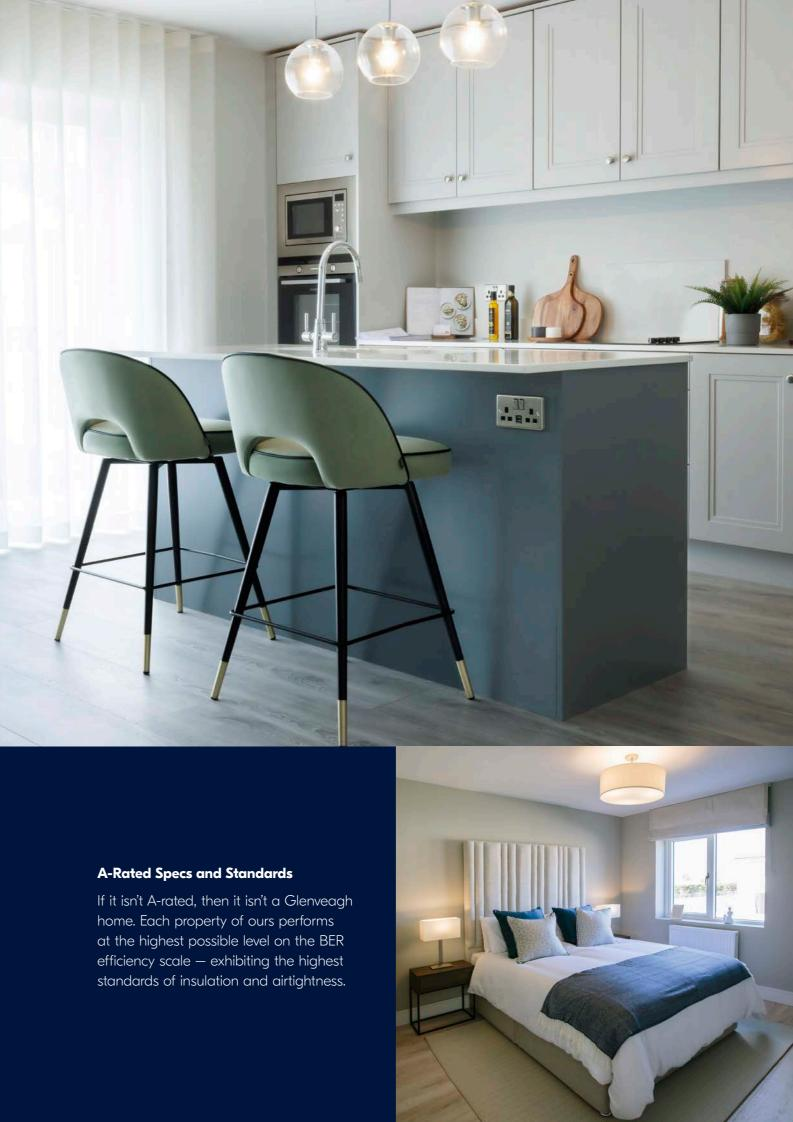
# **LOVE SPACE TO** UNWIND **LIVE TO SHAPE THAT SPACE**

The interior of every Hereford Park home is built with you in mind. Whatever you want - space for the kids to play, a place to work from or more room to entertain friends, each home offers all the flexibility you will need.

#### The comfort you want, how you want it

Space and light help you to bring the plans for your home to life. Our designers factor in real furniture sizes into each home's layout to make furnishing your home to your taste a far easier process.





# LOVE THE FUTURE OF COMFORT LIVE WITH EFFICIENT TECHNOLOGIES

The efficiency of a home isn't something that's just felt in your back pocket, but through the comfort and warmth you experience every day. All Glenveagh homes are built using modern construction techniques and technology that benefits you, the owner.

Our homes are built to be energy efficient to a minimum A-rating on the BER scale, with the highest standards of insulation and airtightness in all our properties.





#### What do homes of the future look like?

We're building the homes of tomorrow, today. We incorporate sustainable and renewable technology to reduce the carbon footprint of your home, not only in how it's built, but in how you experience it from the day you move in. Developments in solar technology will mean that your home can generate its own energy, and in the future even contribute back to the national grid!

#### Why is an airtight home a better choice?

Efficiency and sustainability aren't simply about generating heat or the energy you use in your home; it's about retaining it and keeping it in. Your home is completely wrapped using the very latest underfloor, wall and attic insulation technology, making it airtight so there's no air leakage. Glenveagh homes use sophisticated ventilation systems to remove condensation and contaminants to ensure a better quality of air throughout.

#### How a heat pump works for your home

A heat pump costs a lot less to run than gas or oil, and is a far more efficient way to heat a home. A heat pump system draws heat from different sources: air, water or the ground. The heat generated is then distributed throughout the home, and because your home is airtight and uses better insulation it takes less energy to create a comfortable space.

#### **Pre-wiring for electric vehicles**

Even if your current car isn't an electric or hybrid model, you may decide to switch in the future. That's why provisions for the installation of an electric vehicle charge point are made where applicable, so your home is ready when you make the move to electric driving.

#### Solar PV panels make a big difference

The latest solar panel technology can make a big difference to your home. Not simply in terms of sustainability but in cost savings too. By capturing natural light from the sun, photovoltaic panels on the roof of your home offer an environmentally friendly way to power your TV, kettle or toaster or Electric Vehicle!

# **ROUTES TO PURCHASE**

New Glenveagh homes are more affordable and achievable with the financial supports available to first-time buyers.

#### **HELP-TO-BUY SCHEME**

The Help-To-Buy scheme is designed to help first-time buyers overcome the hurdle of getting their deposit together. The Help to Buy is a tax rebate scheme tailored to first-time buyers that will help you cover the deposit needed for a newly built house or apartment. The amount that you can claim is up to €30,000 or 10% of the property value (whichever is less) and depends on how much Income Tax and Deposit Interest Retention Tax (DIRT) you have paid over the last 4 years. Unfortunately, Help to Buy cannot be used to purchase previously owned or second-hand homes.

lelp to Buy Scheme

#### Help-to-Buy Scheme eligibility criteria

- You must be tax-compliant.
- You must take out a mortgage of at least 70% of the property value.
- You must live in the property as your main home for at least 5 years.
- The property value must be €500,000 or less.
- Only newly constructed or self-built homes are applicable.



Glenveagh support the First Home Scheme, which is funded by the Government of Ireland in partnership with participating lenders. If you qualify and avail of the First Home Scheme, the State and participating lenders will provide up to 30% of the market value of your new home, in return for the same percentage share in equity of the property (this is reduced to 20% if you are also availing of the Help to Buy scheme). It allows eligible first-time buyers to bridge the gap between the deposit, mortgage, and the purchase price of a newly built home. The amount of funding that you qualify

for depends on where the new home is located and whether it's a house or an apartment.

#### First Home scheme eligibility criteria

- You need to have mortgage approval from a lender participating in the scheme.
   You must borrow the maximum amount available to you (4 times your gross annual income)
  - You shouldn't be taking the assistance of a Macro Prudential Exception from the lender.
  - You must have a minimum deposit of 10% of the property purchase price.
    Similarly to the Help to Buy scheme, only newly built houses or apartments are applicable (with the exception of rented properties that are being put on the market).



#### HERE'S HOW THE SCHEMES COULD WORK FOR YOU

With a combined salary of €74,375 and the Help-To-Buy scheme and First Home Schemes, you could get a new Glenveagh home worth €425,000.

Property price	
Household income	
Mortgage approval	
Deposit	
Help-to-Buy	
First Home Scheme	

#### Mortgage Monthly Repayments

For more information about the Government support schemes available to you visit glenveagh.ie/first-time-buyers

First Home

Scheme



€425,000
€74,375
€297,500
€12,500
€30,000
€85,000
(=20% equity share)
€1,317
(based on 35 years and at 4% interest rate)

# LOVE STRONG COMMUNITIES LIVE TO MAKE A DIFFERENCE

#### We aim to enrich the lives of those who live in our communities.

We take pride in our place in local communities. That's why we're determined to play an active, meaningful role in the areas wherever we build, through substantial local investment and support for the people who live there.

Our approach is about building sustainably for every community for the future.

We support countless initiatives throughout every community we build - from sponsorships of local sports teams and providing recreational areas, green spaces, playgrounds, and cycle tracks for residents, to charitable supports that make a difference in our wider communities.

We're committed to adding lasting value to our communities, through Community Planting Days, and pop-up Christmas Events. We're particularly proud of our partnership activities with schools through safety talks and bringing Nature Hero Awards to local schools.







# WE'RE HERE TO HELP YOU SETTLE IN

We want you to feel at home from the moment you move in - and for a long time after that! That's why we place such importance on those early few months after you get the keys to your home.

We also provide our own dedicated Customer Care team for new homeowners. They're always on hand and available to help with any issues within your home or with any general queries, ensuring that you have a pleasant and positive experience from day one.

Of course, each of our homes also comes with an extensive range of warranties and guarantees that cover virtually every aspect of your new home.

Our GreenCare Teams maintain the landscaping around each Glenveagh development and are responsible for planting, pruning, cutting and cultivating the green spaces around your home. We believe that biodiversity in our communities isn't simply about adding colour, it's about bringing living, breathing, natural sustainability on our doorstep.



# A COMMUNITY READY FOR SCHOOL, WORK AND PLAY TIME

Leixlip and the surrounding area offers plenty by way of education, with schools available for children of all ages close to Hereford Park. There are a range of school types too, including Gaelscoileanna and Educate Together options, alongside numerous other secondary, primary, Montessori choices in the locality

#### Here's a look at where your kids could get the best in education:

- Leixlip Educate Together National School
- Scoil Chearbhaill Uí Dhálaigh
- San Carlo Senior School
- Confey Community College Leixlip

Third Level education within the local area includes Maynooth University and Celbridge Further Education and Training Centre, with commuter connections to all the Dublin choices.


As you'd expect, there are plenty of ways to enjoy the sporting and outdoor side of life in Leixlip. In fact, you're spoiled for choice with the selection of football, rugby and GAA clubs close by. Hereford Park is also well located for golfing enthusiasts with great 18-hole golf courses in the vicinity.





# REST EASY, YOU'RE HOME

Bedrooms and bathrooms in Hereford Park are generously sized with a high-level finish to give that luxury feel to your home.



# BUILT TO A STANDARD YOU CAN TRUST

#### **External Features**

- Maintenance-free exteriors.
- Tasteful mix of brick and/or render.
- PVC fascia, gutters and downpipes.
- Composite front doors with secure locking system.

#### Gardens

· Seeded gardens (where applicable).

#### **Internal Finishes**

- Walls and ceilings painted in Fleetwood Wevet Vinyl Matt throughout.
- Quality interior joinery to include painted doors and contemporary skirting and architraves finished in an off-white satin paint.

#### **Electrical & Heating**

- Generous lighting, power points and switches.
- Smoke and heat detectors fitted as standard.
- TV connection in living, kitchen and master bedroom.
- A-rated condensing Heat Pump heating system which is thermostatically controlled to maximise your comfort.
- Provisions for the installation of a car charging point where applicable.

#### **Kitchen**

- Superb modern kitchen with soft close doors.
- All kitchens are fitted with an upstand.

#### Bathroom & Ensuite

- Stylish contemporary bathroom, ensuite and guest WC with elegant sanitary ware.
- Beautiful taps, shower heads & bath fittings.

#### Windows & Doors

- uPVC double glazed A-rated windows.
- French two-tone double doors to back garden where applicable.

#### Wardrobes

 Shaker-style fitted wardrobes in the master bedroom.

#### **Energy Efficiency**

- All homes are A-rated and incorporate sustainable and renewable technology resulting in lower energy costs.
- High level of insulation incorporated in floors, walls and roofs.
- All houses are constructed to provide a high level of airtightness in order to retain heat.

#### Guarantee

Each Hereford Park home is covered by a 10 year structural guarantee.

#### Schools

- Leixlip Educate Together National School
   Little Harvard Crèche & Montessori
   Scoil Chearbhaill Uí Dhálaigh
   Colaiste Chiarain
   Scoil Bhride
   Weston Primary School
- San Carlo Senior School
- B Confey Community College Leixlip

#### Shopping

- 1 ALDI
- 2 Lidl
- 3 SuperValu
- 4 Eurospar

#### Sport

Leixlip GAA Club
 MU Barnhall R.F.C.
 Le Chéile Athletics Club
 Leixlip Amenities Sports Centre
 Leixlip United AFC
 Leixlip Tennis Club
 Leixlip Boxing Academy
 Lucan Golf Club
 Salmon Leap Canoe Club

#### Airport

1 Weston Airport

#### **Train Stations**

Leixlip Louisa Bridge Station
 Leixlip Confey Train Station

#### Health

- Leixlip Health Centre
- 2 Kelly Medical Centre3 Ryevale Medical Practice

#### Hotels

Court Yard Hotel Leixlip
 Springfield Hotel

#### Parks

1 St Catherine's Park

#### Attractions

- Leixlip Castle
   The Wonderful Barn
- 3 Castletown House

#### Cafés/Restaurants

- 1 Town Leixlip
- 2 SoCoffee
- 3 Rustic Wood Fired Pizza
- Da Vinci's Italian Restaurant & Bar
- 5 Diep Takeaway Leixlip



### **HOUSE STYLES**

#### Apartments & Duplexes

- The Cherry

   Bed Maisonette
   56.5 66 sqm | 608 710 sqft
- The Bramble
   2 Bed Maisonette
   77.5 83.2 sqm | 834 896 sqft
- The Apple
   2 Bed Duplex Apartment
   84.2 87.3 sqm | 906 940 sqft
- The Laurel
   3 Bed Duplex
   121 124.2 sqm | 1302 1337 sqft
- The Buckthorn 3 Bed Duplex 124.2 sqm | 1337 sqft
- The Whitethorn
   3 Bed Duplex
   140.5 sqm | 1512 sqft

#### 2 Bed Homes

The Hazel 2 Bed Mid & End Terrace 83.1 - 83.7 sqm | 894 - 901 sqft

The Willow
 2 Bed Mid & End Terrace
 83.1 - 83.7 sqm | 894 - 901 sqft

#### **3 Bed Homes**

The Poplar
 3 Bed Mid & End Terrace
 103.8 - 104.5 sqm | 1117 - 1125 sqft

• The Birch 3 Bed End Terrace 104.5 sqm | 1125 sqft

The Larch
 3 Bed Semi Detached
 111.3 sqm | 1198 sqft

The Pine
 3 Bed Semi Detached
 111.3 sqm | 1198 sqft

The Beech 3 Bed Semi Detached 120.6 sqm | 1298 sqft

#### 4 Bed Homes

- The Elm
   4 Bed Semi Detached + Study
   168.9 sqm | 1818 sqft
- The Oak
   4 Bed Semi Detached + Study
   168.9 sqm | 1818 sqft
- The Ash
   4 Bed Semi Detached
   150.6 sqm | 1621 sqft

# HEREFORD PARK

LEIXLIP GAA CLUB







Plans and dimensions are indicative only and subject to change. Glenveagh Homes Ltd may alter the layout, building style, landscape and spec without notice. The finished home may therefore vary from the information provided.







For illustrative purposes only.



2 Bed Mid & End Terrace 83.1 - 83.7 sqm | 894 - 901 sqft

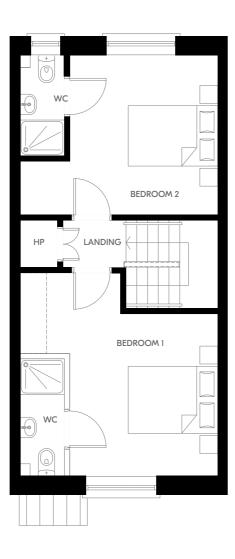
## THE WILLOW

2 Bed Mid & End Terrace 83.1 - 83.7 sqm | 894 - 901 sqft

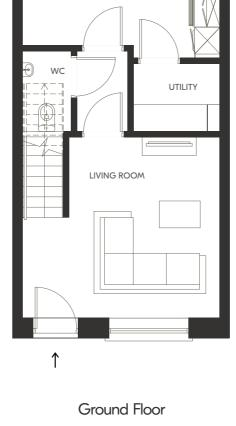
Ţ



Ground Floor



First Floor

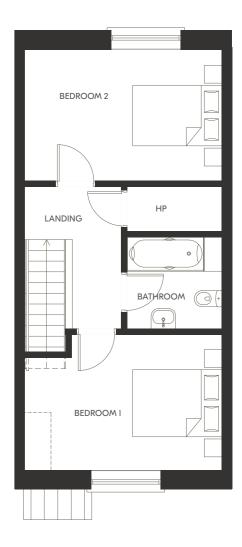


KITCHEN / DINING

Plans and dimensions are indicative only and subject to change. Glenveagh Homes Ltd may alter the layout, building style, landscape and spec without notice. The finished home may therefore vary from the information provided.

For illustrative purposes.

Plans and dimensions are indicative only and subject to change. Glenveagh Homes Ltd may alter the layout, building style, landscape and spec without notice. The finished home may therefore vary from the information provided.



First Floor

For illustrative purposes.

# **THE POPLAR**

3 Bed Mid & End Terrace 103.8 - 104.5 sqm | 1117 - 1125 sqft

# **THE BIRCH**

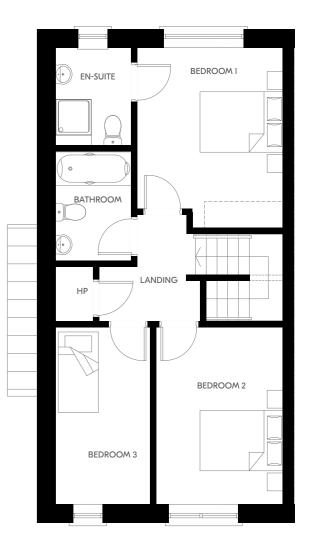
3 Bed End Terrace 104.5 sqm | 1125 sqft



Plans and dimensions are indicative only and subject to change. Glenveagh Homes Ltd may alter the layout, building style, landscape and spec without notice. The finished home may therefore vary from the information provided.

For illustrative purposes.

Plans and dimensions are indicative only and subject to change. Glenveagh Homes Ltd may alter the layout, building style, landscape and spec without notice. The finished home may therefore vary from the information provided.

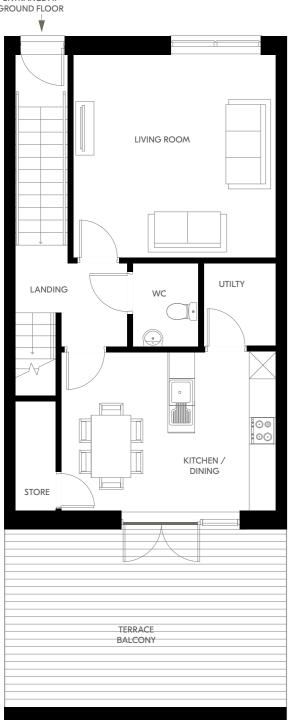


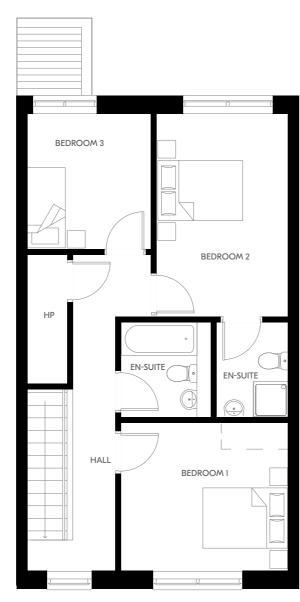


# **THE LAUREL**

#### 3 Bed Duplex

121 - 124.2 sqm | 1302 - 1337 sqft ENTRANCE AT GROUND FLOOR

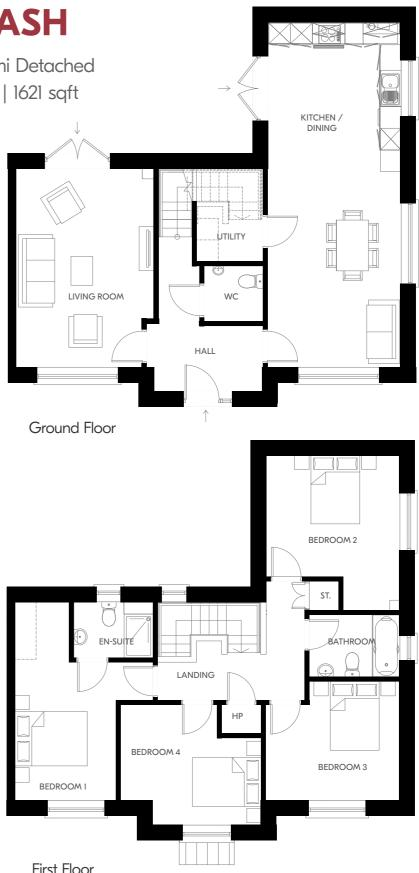




# **THE ASH**

4 Bed Semi Detached 150.6 sqm | 1621 sqft





First Floor

Plans and dimensions are indicative only and subject to change. Glenveagh Homes Ltd may alter the layout, building style, landscape and spec without notice. The finished home may therefore vary from the information provided.

#### First Floor

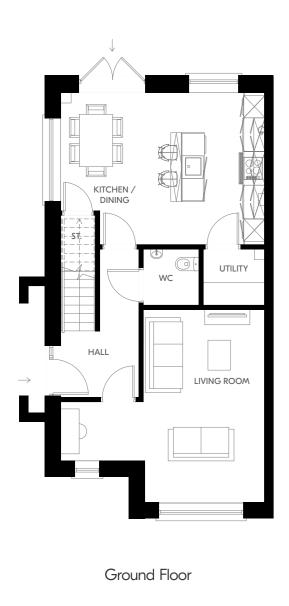
Plans and dimensions are indicative only and subject to change. Glenveagh Homes Ltd may alter the layout, building style, landscape and spec without notice. The finished home may therefore vary from the information provided. Second Floor

For illustrative purposes.

For illustrative purposes.

## THE ELM


4 Bed Semi Detached + Study 168.9 sqm | 1818 sqft





Plans and dimensions are indicative only and subject to change. Glenveagh Homes Ltd may alter the layout, building style, landscape and spec without notice. The finished home may therefore vary from the information provided.

For illustrative purposes.



# COMMUNITIES THAT GROW TOGETHER GLENVEAGH

Buying a home is one of life's biggest decisions. Glenveagh strives to make your home-buying journey as simple & stressfree as possible. We build high-quality homes in flourishing communities across Ireland. We don't just build homes, we build lasting communities.

If you'd like to discover your new home in a Glenveagh development, visit glenveagh.ie

#### **Discover more Glenveagh communities:**





**Balmoston** Donabate, Dublin

Balbriggan, Dublin





**Kilmartin Grove** Kilmartin, Dublin





**Foggie Field** Kilruddery, Wicklow



**Cluain Adain** Navan, Meath

1.4



П

11

1

M

0

- B



#### Selling agent

#### **Ol 628 6128** PSRA Licence: 003764

Developer: Glenveagh Homes Architect: AKM Design Solicitor: Sheehan & Company

The information in this document including any plans, descriptions, images, specifications or dimensions in it or separately provided or communicated to prospective buyers is indicative and intended to act as a guide only. Any such information, plans, descriptions, images, specifications or dimensions (including any information or details which may be given verbally) should not be relied upon as the basis for any offer or contract and do not constitute any statement of fact or any representation or warranty. Any plans given are not to scale. Any measurements/areas are estimates only and may vary. Prospective buyers are responsible for making their own enquiries and satisfying themselves, by inspection or otherwise as to the correctness of each of the statements in this document. Glenveagh Homes Ltd may make changes to design, features, finishes and specifications. The finished home may therefore vary from the information provided. Information about transport and local amenities is provided as a guide only and may be subject to change. Please refer to your contract pack (if applicable) for further information on anything not covered by this document. Glenveagh Homes Ltd does not authorise the Agent(s) or its staff to make or give any representation or warranty in respect of this development. All statements contained in this document are made without responsibility on the part of Glenveagh Homes Ltd.









Discover our full range of communities at: glenveagh.ie

