A PLATFORM TO EXCEL

THE HIGHEST QUALITY OF LOCATION AND DEVELOPMENT ACCOMMODATING FACILITIES BETWEEN 97,000 SQ FT AND 500,000 SQ FT.




OPPORTUNITY COMES IN MANY

IRELAND'S MARKET LEADING CAMPUS IN DUBLIN'S PREMIER LOGISTICS CORRIDOR.

Phase 1 hosts four inventory buildings (Units 1, 2, 4 and 5) ranging in size between 97,000 sq ft and 197,000 sq ft. These inventory buildings will be available from Q3 2025. At the same time as inventory development, Units 3 is pre-let and under construction.

The entire site wide infrastructure will be in place creating an oven-ready central development plot for design and build requirements up to 500,000 sq ft.







The site benefits from detailed planning consent for a five unit masterplan with facilities ranging in size between 97,000 sq ft and 197,000 sq ft. Unit 3 is pre-let to national/global occupiers.

Each unit is an advancement upon our market leading specification, with a focus on maximising operational efficiencies, providing flexibility, enhanced employee welfare as well as being set in an attractive highly landscaped external environment, creating spaces that all want to be a part of.

The infrastructure package will include the entire site, creating an oven-ready development plateau on the central plot for design and build requirements up to 500,000 sq ft.

MASTERPLAN



MASTERPLAN

114,766 SQ FT

AVAILABLE Q3 2025

PLAN

WAREHOUSE

106,306 SQ FT

TWO STOREY OFFICES

6,988 SQ FT

GALLERY

135 SQ FT

PLANT

1,337 SQ FT



114,766 SQ FT

114,700 30 11					
AVAILABLE Q3 2025			SPECIFICATION		
WAREHOUSE 106,306 SQ FT TWO STOREY OFFICES 6,988 SQ FT	14m Clear haunch height		26 (20%) EV car charging		Hydration Drinking fountains to warehouse
GALLERY 135 SQ FT PLANT 1,337 SQ FT	45m Secure yard	3 3 3 3 1 1 1 1 1 1 1 1 1 1 1 1 1 1 1 1	Ventilated Passive roof ventilation		Connected Connection ready
	2 Level access doors		Natural light Ribbon glazing to marshalling areas		Efficient BER Rating A1
UNIT 1	12 (6 Euros) Dock levellers 50% Euro docks		Green energy PV rooftop array	BREEAM INTO THE BUILTING BREEAM INTO THE BREEAM INTO THE BUILTING BREEAM BREEAM INTO THE BUILTING BREEAM INTO THE BUILTIN	'Outstanding' BREEAM target
	50kN/m² Floor loading		350 kVA Power		

114,766 SQ FT

AVAILABLE Q3 2025

CGI

WAREHOUSE

106,306 SQ FT

TWO STOREY OFFICES

6,988 SQ FT

GALLERY

135 SQ FT

PLANT

1,337 SQ FT



197,540 SQ FT

AVAILABLE Q3 2025

PLAN

WAREHOUSE

183,008 sq ft

TWO STOREY OFFICES

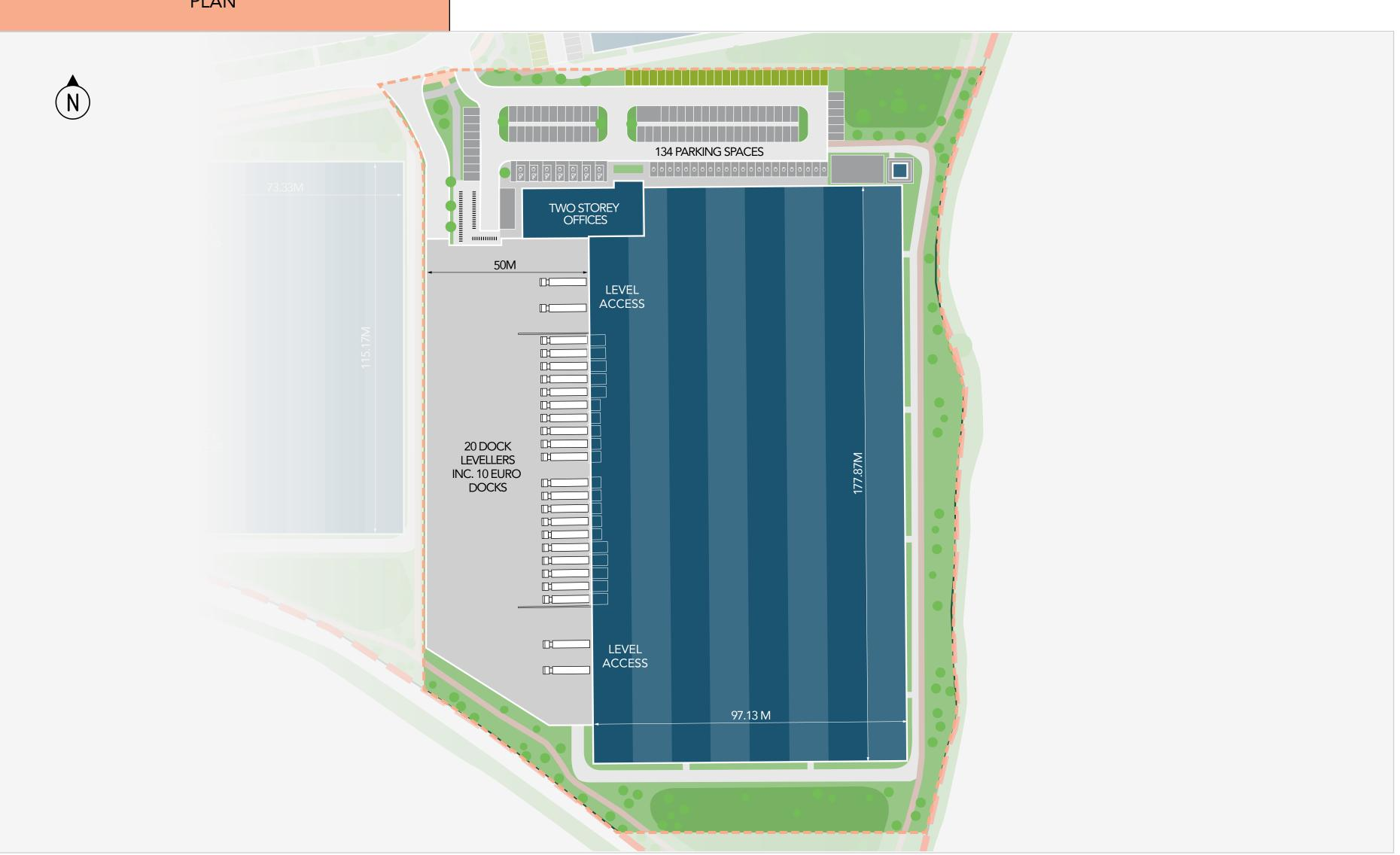
11,854 SQ FT

GALLERY

135 SQ FT

PLANT

2,757 SQ FT



197,540 SQ FT

AVAILABLE Q3 2025		S	PECIFICATION		
WAREHOUSE 183,008 SQ FT TWO STOREY OFFICES 11,854 SQ FT	15m Clear haunch height		26 (20%) EV car charging		Hydration Drinking fountains to warehouse
GALLERY 135 SQ FT PLANT 2,757 SQ FT	50m Secure yard		Ventilated Passive roof ventilation		Connected Connection read
	4 Level access doors		Natural light Ribbon glazing to marshalling areas		Efficien BER Rating A
	20 (10 Euros) Dock levellers 50% Euro docks		Green energy PV rooftop array	BREEAM BREEAM INTERNAL INTERNA	'Outstanding BREEAM targe
UNIT 2	50kN/m² Floor loading		499 kVA Power		

197,540 SQ FT

AVAILABLE Q3 2025

WAREHOUSE

183,008 SQ FT

TWO STOREY OFFICES

11,854 sq ft

GALLERY

135 sq ft

PLANT

2,757 SQ FT



96,682 SQ FT

AVAILABLE Q4 2025

PLAN

WAREHOUSE

89,122 SQ FT

TWO STOREY OFFICES

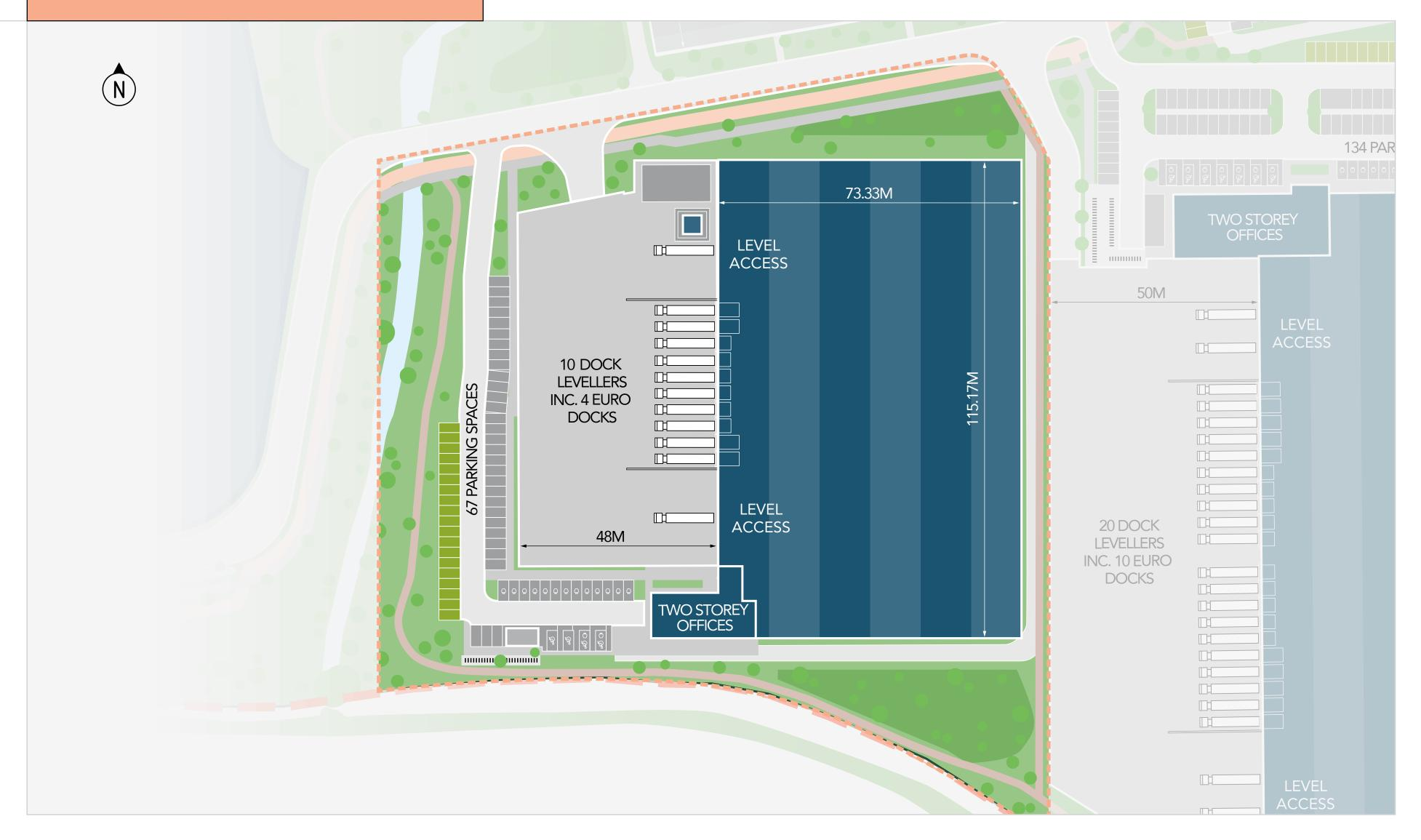
6,026 SQ FT

GALLERY

127 SQ FT

PLANT

1,407 SQ FT



96,682 SQ FT

AVAILABLE Q4 2025		S	PECIFICATION		
WAREHOUSE 89,122 SQ FT TWO STOREY OFFICES 6,026 SQ FT	14m Clear haunch height		15 (20%) EV car charging		Hydration Drinking fountains to warehouse
GALLERY 127 SQ FT PLANT 1,407 SQ FT	48m Secure yard		Ventilated Passive roof ventilation		Connected Connection ready
	2 Level access doors		Natural light Ribbon glazing to marshalling areas		Efficient BER Rating A1
	10 (4 Euros) Dock levellers 40% Euro docks		Green energy PV rooftop array	BREEAM ON THE BUILD FOR THE BU	'Outstanding' BREEAM target
UNIT 4	50kN/m² Floor loading		350 kVA Power		

96,682 SQ FT

AVAILABLE Q4 2025

WAREHOUSE

89,122 SQ FT

TWO STOREY OFFICES

6,026 SQ FT

GALLERY

127 SQ FT

PLANT

1,407 SQ FT

CGI

Computer generated image is indicative only.

135,365 SQ FT

AVAILABLE Q4 2025

PLAN

N

WAREHOUSE

121,460 SQ FT

TWO STOREY OFFICES

11,436 SQ FT

GALLERY

606 SQ FT

PLANT

1,863 SQ FT



135,365 SQ FT

AVAILABLE Q4 2025		S	PECIFICATION		
WAREHOUSE 121,460 SQ FT TWO STOREY OFFICES 11,436 SQ FT	14m Clear haunch height		16 (30%) EV car charging		Hydration Drinking fountains to warehouse
GALLERY 606 SQ FT PLANT 1,863 SQ FT	50m Secure yard	→ ↑ ↑ ↑ → → → → → → → → → → → → → → → → → → →	Ventilated Passive roof ventilation		Connected Connection ready
	3 Level access doors		Natural light Ribbon glazing to marshalling areas		Efficient BER Rating A1
	20 (10 Euros) Dock levellers 50% Euro docks		Green energy PV rooftop array	BREEAM PONTAGE BUILD BREEAM INDIVIDUAL BREEAM IN	'Outstanding' BREEAM target
UNIT 5	50kN/m² Floor loading		400 kVA Power		91 Car parking spaces

135,365 SQ FT

AVAILABLE Q4 2025

CGI

WAREHOUSE

121,460 sq ft

TWO STOREY OFFICES

11,436 SQ FT

GALLERY

606 SQ FT

PLANT

1,863 SQ FT




DESIGN & BUILD

A BESPOKE APPROACH TAILORED FOR YOU

For customers that require a more bespoke touch, Mountpark Grange Castle West can provide an integrated solution to design and tailor a facility for any specific customer requirement to meet their exact needs.

Construction is underway on the entire site infrastructure works which will create a central development plateau which can accommodate a single building of up to 500,000 sq ft (subject to planning permission for the vertical build).







WHERE WELLBEING EXCELS

Wellbeing is at the forefront of design in Mountpark buildings and Mountpark Grange Castle West is a leading example. We have considered an array of specification enhancements and external environment to fulfil the needs of our customers and their employees.

From enhanced natural lighting in both warehouse and offices, to break out gardens and extensive high-quality landscaped environment, Mountpark Grange Castle West will be best-in-class when it comes to employee welfare.

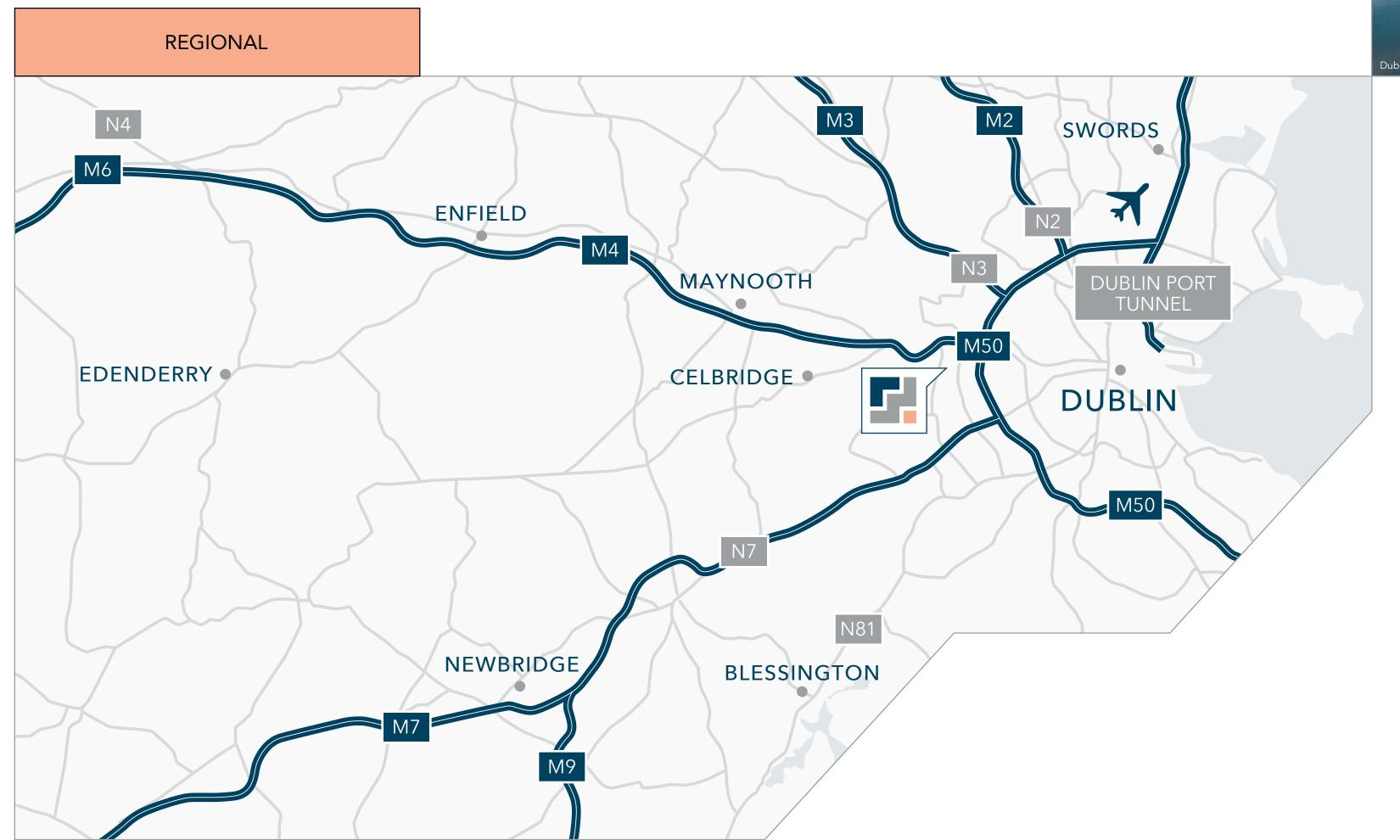


SHADING.

Mountpark Grange Castle West offers excellent accessibility to the main orbital and national routeways of the N7 (Naas Road) and N4 linking the development to Dublin, Cork, Limerick and Waterford making it ideally positioned for distribution across Ireland.

Situated within 5km to Adamstown rail station with a number of buses connecting to the station and nearby towns, this development is made for quick and easy commuting.

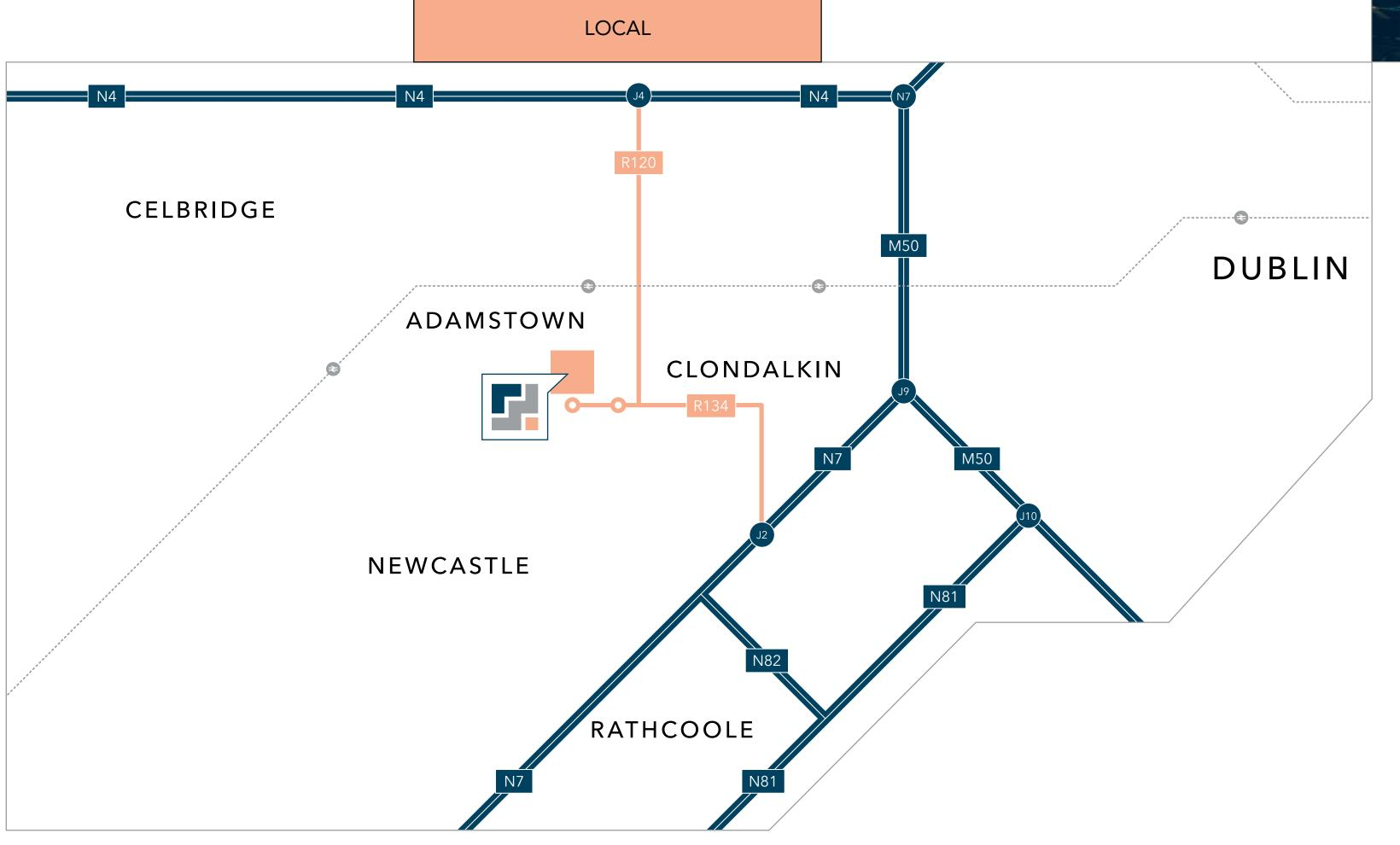
The site is just 4km to Kingswood / N7 junction, 3km to the Lucan / N4 junction and within 8km of both Junctions 7 & 9 M50. The strategic location will offer occupiers a high degree of flexibility of various route options allowing efficient access to Dublin Airport, Port Tunnel and all key logistics networks.





24 km	(22 min) to Dublin Airport
30 km	(30 min) to Dublin Port
180 km	(1 hr 50 min) to Belfast
180 _{km}	(1 hr 50 min) to Limerick
190 _{km}	(2 hrs) to Galway
240 km	(2 hrs 30) to Cork

Access to the site is via the recently upgraded R134 from the N7 and the R120 from the N4, both connecting into the newly constructed South Dublin County Council estate road at Grange Castle West. The new access road has been built to an excellent standard comprising over 1km of dual carriageway including one double lane and three single lanes with fully segregated roundabouts and 2m wide cycle paths and pedestrian walkways.





3_{km}	(5 min) to Lucan / N4 Junction
4 km	(5 min) to Kingswood / N7 Junction
8 km	(10 min) to Junction 7 / M50
8 km	(10 min) to Junction 9 / M50

Commuting into Mountpark Grange Castle West proves easy for the local community due to the extensive public transport that is available. Several bus routes, cycle paths and railway options have been developed to link to the established business park to ensure journeys are fast and reliable.



PUBLIC TRANSPORT

BUS




The nearest bus route is located just 12 minutes' walk on new Nangor Road. A new 'BusConnects' programme was launched by the National Transport Authority (NTA) to ensure journeys via bus are fast, reliable, punctual and affordable, whilst helping to address climate change. The site is located in close proximity to the D1 branch, which will be serviced every 15 minutes throughout the day. This service will connect the site with Dublin City Centre and several areas within north and south Dublin.

D1

Serviced every 15 minutes to connect to Dublin City.

Commuting into Mountpark Grange Castle West proves easy for the local community due to the extensive public transport that is available. Several bus routes, cycle paths and railway options have been developed to link to the established business park to ensure journeys are fast and reliable.



PUBLIC TRANSPORT

Adamstown Train Station is located 3.8km away which provides quick and easy access from Dublin centre.

TRAIN



18 mins To Dublin Heuston Station

4_{km} To Sallins and Naas Station

To Kildare Station

Commuting into Mountpark Grange Castle West proves easy for the local community due to the extensive public transport that is available. Several bus routes, cycle paths and railway options have been developed to link to the established business park to ensure journeys are fast and reliable.



PUBLIC TRANSPORT

Pedestrian footpaths and cycle paths are available on the R120 and R134 New Nangor Road to ensure safe commuting routes for Mountpark Grange Castle West customers and their employees.

CYCLE



Cycle spaces will be provided throughout the development to cater for those cycling to work.



GRANGE CASTLE WEST

Mountpark Grange Castle West is adjacent to the established Grange Castle Business Park and Grange Castle West is the next phase of expansion, spanning over 450 acres. Grange Castle Business Park and Grange Castle West is promoted by South Dublin County Council alongside the Industrial Development Agency and the main aim of the partnership is to attract major strategic investment into South Dublin.

In turn, Grange Castle has become a globally recognised location that has attracted multi-national corporations such as Google, Amazon, Microsoft and Pfizer and is recognised as a strategic location providing a high quality innovative campus environment.

The partnership is targeting inward investment of over €3.5 billion once Grange Castle West is fully occupied alongside an estimated 6,500 jobs with plans including amenities such as cafés, restaurants and a nursery.

The access road and infrastructure to open up the location is already in place and Mountpark Grange Castle West will be accessed via the newly constructed dual carriageway estate road.

By locating your business at Mountpark Grange Castle West, customers will benefit from intrinsic investment opportunities and be part of a globally recognised campus.







DEMOGRAPHICS

Mountpark Grange Castle West provides access to a large and diverse workforce, with 67% of the population* being active. This exceeds the employment levels of the national average (61%).

Approximately 12% of the area's workers are already in the transport and storage sectors (compared to 9% nationwide), underlying the high density of local employees who already have skills that are in demand within the logistics sector.

WITHIN 45 MINUTES:

1,980,989 743,325

Total Population

1,246,000 1,980,989

Working age population

Working in transport and storage

Total Households

Honours Bachelors Degree or higher

3.3%

Unemployed

*Figures based on the combined Local Electoral Areas of Clondalkin and Lucan.





フスの く ロ ス



As one of Europe's best-known logistics developers, Mountpark's track record speaks for itself. Mountpark Grange Castle West represents everything that we're known for in the industry, giving our occupiers a platform to expand their reach, operate more efficiently, and provide a better workplace for their teams.

OUR

TRACK RECORD



Mountpark Grange Castle West is our second development in Dublin having successfully completed on 1,350,000 sq ft of logistics space across 7 facilities at Mountpark Baldonnell. The development at Baldonnell is widely viewed as the premier logistics campus in Ireland and Mountpark Grange Castle West will exceed this benchmark with state-of-the-art design and specifications making it a campus both customers and their employees want to be a part of.

OUR CURRENT OCCUPIERS INCLUDE:















WE WORK FLEXIBLY WITH OUR CUSTOMERS TO DELIVER THE PERFECT LOGISTICS SOLUTIONS TO SUIT THEIR BUSINESS' NEEDS, AND WE HAVE THE TRACK RECORD TO PROVE IT.



"Mountpark is the ideal partner when it comes to the design and construction of logistics facilities. They have always strived to meet deadlines and guarantee the highest quality standards. The magnificent building they have delivered is proof of this."



"We selected Mountpark because of their collaborative approach to designing and constructing a fit-for-purpose building, one that would support our long-term strategy within our desired timeline. Mountpark proved themselves to be the perfect delivery partner throughout the entire process and demonstrated an ability to make very quick decisions to ensure a streamlined process from inception to delivery."



"Mountpark have been a reliant and trusted development partner for Royal Mail with their straight talking, yet flexible approach."



THE MOUNTPARK DIFFERENCE

Mountpark's objective is to develop in an environmentally responsible way, with best-in-class buildings and schemes that aide occupiers to become carbon neutral. To help achieve this, we have put in place a number of common initiatives across all our developments to ensure this happens which truly sets us apart. As part of our developments, we always strive to deliver high-quality public open spaces for the benefit of our partners and the local community as well as high standards of employee welfare being a priority in every facility we build. Both inside and out, Mountpark developments are great places to work.





Mountpark Grange Castle West | Dublin



CELBRIDGE DUBLIN ADAMSTOWN CLONDALKIN NEWCASTLE RATHCOOLE

Mountpark Grange Castle West is a development by Mountpark Logistics EU Sarl, the European Logistics Development Company owned by:

Mountpark under which particulars are issued: Mountpark for themselves and for the vendors or lessors of this property whose agents they give notice that: (i) the particulars are set out as a general outline only for guidance of intended purchasers or lessors, and do not constitute nor constitute part of, an offer or contract; (ii) all descriptions, dimensions, reference to condition and necessary permissions for use and occupation, and other details are given without responsibility and any intending purchasers or tenants should not rely on them as statements or representations of fact but must satisfy themselves by inspection or otherwise as to the correctness of each of them; (iii) no person in the employment of Mountpark has any authority to make or give any representation or warranty whatever in relation to this property. Photographs are indicative only. All dimensions are approximate. July 2024.