









**CLUAIN GLASAN** 

# LOVE ALL THE SPACE YOU NEED LIVE WITH SPACE TO BREATHE

Glenveagh's dedicated Quality Team apply rigorous quality control measures across every home.

We know that our customers love green open spaces near their home so we strive to enhance the local environment in the community so that you can love where you live inside and out.

Whether you want space for the kids to play or more room to entertain friends, our fantastic range of homes offers all the flexibility you will need. Our designers factor in real furniture sizes into each home's layout to make furnishing an easier process.


All homes are energy efficient with a minimum A-rating on the BER scale with high standards of insulation and air tightness in all our properties.

#### A-Rated

All homes are energy efficient with a minimum A1/A2 rating on the BER scale with the highest standards of insulation and airtightness in all our properties.



## Looking to put down roots?



## Get up to 30% towards your new home

Discover a stunning Glenveagh home available today that gives you the opportunity to be part of a growing community.

Love where you live







# GET TO WHERE YOU WANT WHEN YOU WANT

### Excellent transport links to anywhere you need to go

Cluain Glasan is located on Granges Road, close to the city centre and adjacent to St James's Park and the Kilkenny Greyhound Stadium. Transport links are regular and plentiful; Cluain Glasan is just a few kilometres from Kilkenny Train Station, which links the city with Dublin, Waterford and onwards to Cork, Galway and Limerick. Services to Dublin run between 4 and 7 times a day, making for flexible travel.


For motorists, Kilkenny is well-served by excellent major roads, including the N10 — which connects to the M9 motorways to Dublin — and the N77 — which connects to Portlaoise and the M7 motorway. Kilkenny's central location in Ireland's South-East region means that every part of Southern Ireland is easily and quickly accessed, ideal for those who like to travel around this beautiful part of the country.

	CAR
Kilkenny City	5 min
N76	5 min
Nowlan Park	5 min
Waterford City	40 min
Wexford Town	1 hr 19 min
Dublin City	1 hr 35 min

الحصا	TRAIN
	1107 (11

	BUS
Nearby Bus routes	KK2   838





#### **CLUAIN GLASAN**

### Schools

- St. Canice's Co-Ed National School
- 2 Loreto Secondary School
- 3 Kilkenny National School
- 4 St Johns Junior National School
- 5 St Johns Senior National School
- 6 CBS Kilkenny
- Mother of Fair Love Special School
- 8 Kilkenny CBS Primary School
- 9 St Kieran's College
- Ocolaiste Pobail Osrai

## **Shopping**

- Wik Mart Convenience Store
- 12 SPAR
- <sup>13</sup> SuperValu Kilkenny
- Dunnes Stores
- 15 ALDI
- 16 Lidl
- Market Cross Shopping Centre
- 18 Newpark Shopping Centre

### Sport / Golf

- O'Loughlin Gaels GAA Club
- 20 Nowlan Park
- 21 Kilkenny Golf Club
- 22 Freebooters AFC
- <sup>23</sup> James Stephen's GAA Club
- 24 The Watershed
- 25 Kilkenny Active Health & Fitness Club

## **Train station & Airport**

26 Kilkenny Train station

#### Recreation

- Newpark Hotel Kilkenny
- 28 Butler House & Garden
- 29 Stathams by Pembroke
- 30 Rive Gauche
- 31 The Grapevine
- 32 Lemongrass
- 33 Campagne

#### **Parks**

- 34 River Nore Linear Park
- 35 Kilkenny Castle Rose Garden
- 36 Kilkenny Castle Park
- 37 River Nore Raised Wooden Walkway
- 38 Newpark Marsh Park





# **LOVE OUTDOOR FUN FOR EVERYONE** LIVE IN A CLOSE AND FRIENDLY COMMUNITY

Kilkenny is full of wonderful leisure amenities for every member of the family — some of the sports clubs well established in the area include GAA, rugby, gymnastics, athletics, soccer and cycling. There's even an ice hockey team for the really adventurous in the family! For golfers, Kilkenny Golf Club is an 18-hole championship parkland course close to the north of the city, while the world-famous Mount Juliet course, designed by Jack Nicklaus, is located in nearby Thomastown.


As one of the biggest communities in Ireland's South-East, Kilkenny is home to just about every big retail name. Market Cross and MacDonagh Junction are the major shopping centres in the city, while Goods Department Store contains everything you could need under one roof. Alternatively, enjoy finding something unusual at one of the many weekly markets, including the famous Castleinch Sunday Market.



#### **CLUAIN GLASAN**

Kilkenny is known for being one of Ireland's biggest centres for culture. Some of the major festivals to take place during the year include Kilkenny Cat Laughs, the Kilkenny Arts Festival and the Kilkenny Roots Festival. But even during a rare break in the busy events calendar, the city is literally buzzing with activity; enjoy live music in one of the many venues in the city centre, or sample one of the vibrant new restaurants — it's all just a short walk away from your new home.





# GREAT SCHOOLS JUST A STROLL AWAY

As part of an established community, Cluain Glasan is close to many excellent schools, including St Canice's Co-Ed National School and Loreto Secondary School, both located just minutes from the development. Kilkenny is home to many other options, however, including Gaelscoil Osrai, the second largest Irish-only school in Ireland, and Kilkenny College, one of the oldest schools in the country with a past-pupil list that includes Jonathan Swift.







# FLEXIBLE DESIGN TO FIT YOUR FAMILY

Bedrooms and bathrooms are generously sized with a high-level finish to give that luxury feel to your home. Spacious living rooms are painted in neutral colours so that you stamp your personality on it from day one.





#### **External Features**

- Maintenance free exteriors.
   Tasteful mix of brick and / or render.
- PVC fascia, gutters and downpipes.
- Composite front doors with secure locking system.

#### **Gardens**

· Seeded gardens.

#### **Internal Finishes**

- Walls and ceilings painted in Fleetwood Wevet Vinyl Matt throughout.
- Quality interior joinery to include painted doors and contemporary skirting and architraves finished in an off-white satin paint.

#### **Electrical & Heating**

- Generous lighting, power points and switches.
- Smoke and heat detectors fitted as standard.
- TV connection in living, kitchen and master bedroom.
- A-rated condensing Heat Pump heating system which is thermostatically controlled to maximise your comfort.
- Provisions for the installation of a car charging point where applicable.

#### **Kitchens**

- Superb modern kitchen with soft close doors.
- All kitchens are fitted with an upstand.

#### **Bathroom & Ensuite**

- Stylish contemporary bathroom, ensuite and guest WC with elegant sanitary ware.
- Beautiful taps, shower heads & bath fittings.

#### Windows & Doors

- uPVC double glazed A-rated windows.
- French two-tone double doors to back garden where applicable.

#### Wardrobes


Shaker-style fitted wardrobes in the master bedroom.

#### **Energy Efficiency**

- All homes are A-rated and incorporate sustainable and renewable technology resulting in lower energy costs.
- High level of insulation incorporated in floors, walls and roofs.
- All houses are constructed to provide a high level of air tightness in order to retain heat.

#### Guarantee

 Each Cluain Glasan home is covered by a 10 year structural guarantee.



## **HOUSE STYLES**

#### **Apartments**

The Laurel

1 Bed Maisonette

56.2 - 60.4 sqm | 605 - 650 sqft

#### 2 Bed Homes

The Hazel

2 Bed Semi Detached | Mid & End Terrace 73.3 sqm | 789 sqft

The Willow

2 Bed Semi Detached 85 sqm | 915 sqft

#### **3 Bed Homes**

The Alder

3 Bed Semi Defached | Mid & End Terrace 95.9 - 96.4 sqm | 1032 - 1038 sqff

The Poplar

3 Bed Semi Detached | Detached 110.4 - 110.9 sqm | 1188 - 1194 sqft

The Beech

3 Bed Semi Detached | Detached |End Terrace 117.4 sqm | 1264 sqft

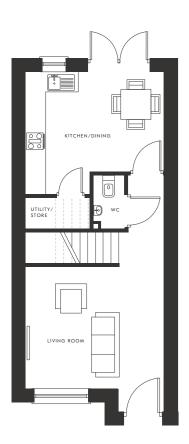
The Cedar

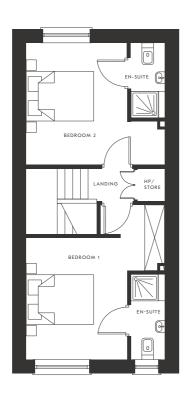
3 Bed Semi Detached | Detached 117.7 - 118.3 sqm | 1267 - 1273 sqft



# THE HAZEL

2 Bed Semi Detached | Mid & End Terrace 73.3 sqm | 789 sqft



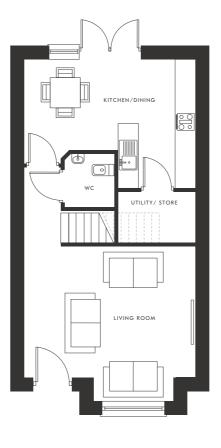


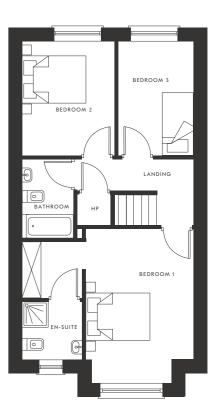
Ground Floor First Floor

Plans and dimensions are indicative only and subject to change. Glenveagh Homes Ltd may alter the layout, building style, landscape and spec without notice. The finished home may therefore vary from the information provided.

## THE ALDER

3 Bed Semi Detached | Mid & End Terrace 95.9 - 96.4 sqm | 1032 - 1038 sqft



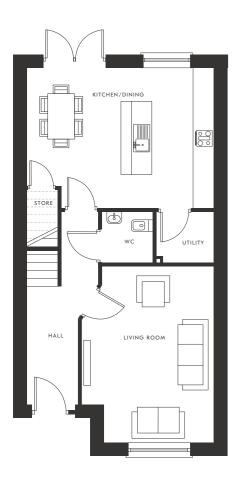


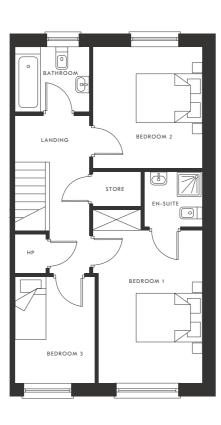
Ground Floor First Floor

Plans and dimensions are indicative only and subject to change. Glenveagh Homes Ltd may alter the layout, building style, landscape and spec without notice. The finished home may therefore vary from the information provided.

# THE POPLAR

3 Bed Semi Detached | Detached 110.4 - 110.9 sqm | 1188 - 1194 sqft





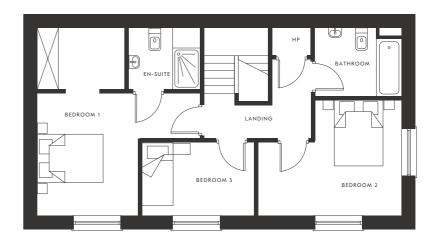
Ground Floor

First Floor

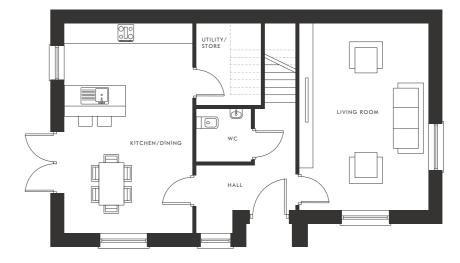
Plans and dimensions are indicative only and subject to change. Glenveagh Homes Ltd may alter the layout, building style, landscape and spec without notice. The finished home may therefore vary from the information provided.

## THE BEECH

3 Bed Semi Detached | Detached | End Terrace 117.4 sqm | 1264 sqft

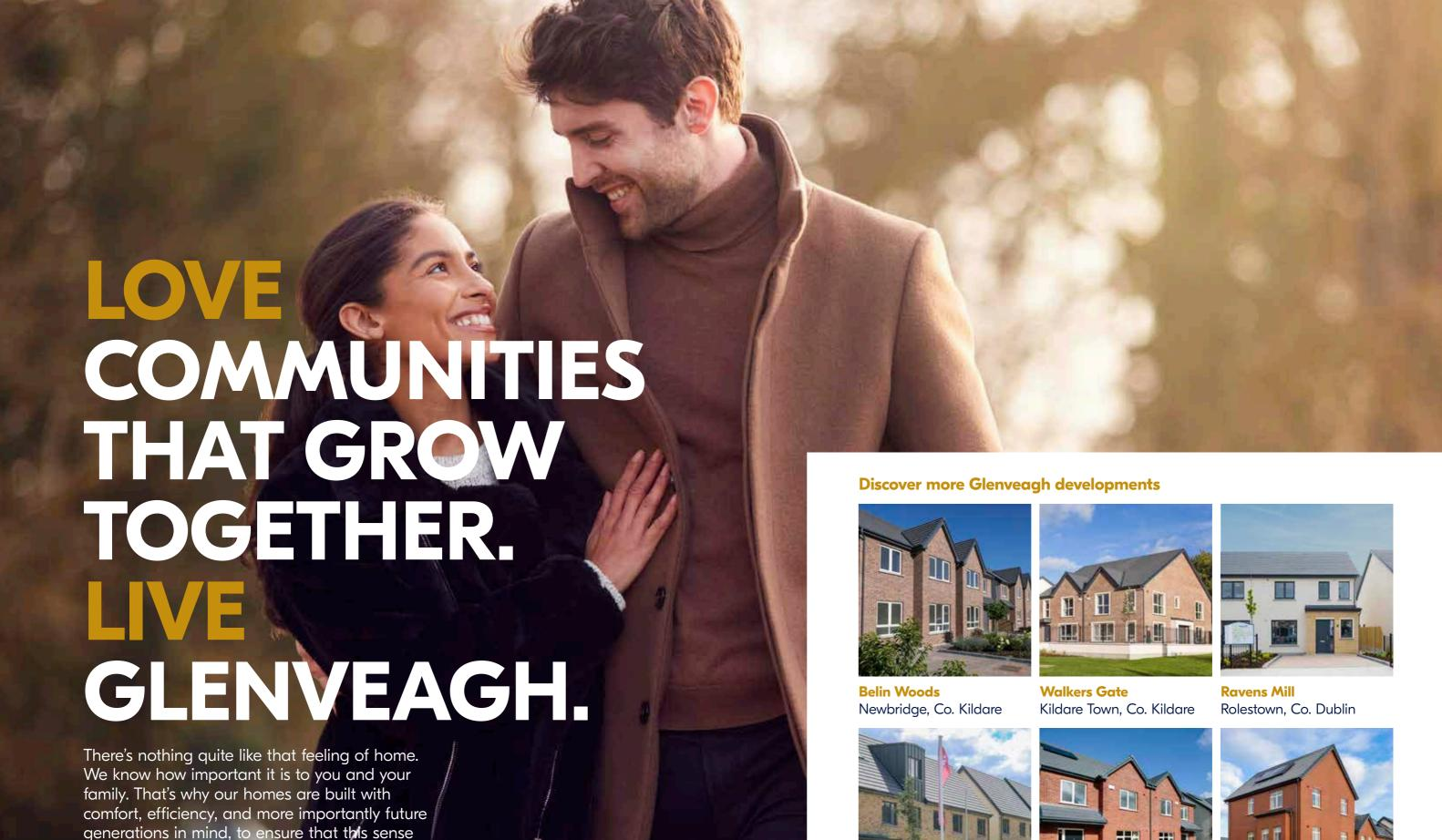


First Floor



**Ground Floor** 

Plans and dimensions are indicative only and subject to change. Glenveagh Homes Ltd may alter the layout, building style, landscape and spec without notice. The finished home may therefore vary from the information provided.





**Barnoaks** Citywest, Co. Dublin



**Riversend @ Effernock** Trim, Co. Meath



**Baker Hall** Navan, Co. Meath

of place will last lifetimes.



## Selling Agents





#### Professional team

Developer, **Glenveagh Homes**Architect, **Michael Fitzpatrick Architects**Solicitor, TBC

The information in this document including any plans, descriptions, images, specifications or dimensions in it or separately provided or communicated to prospective buyers is indicative and intended to act as a guide only. Any such information, plans, descriptions, images, specifications or dimensions (including any information or details which may be given verbally) should not be relied upon as the basis for any offer or contract and do not constitute any statement of fact or any representation or warranty. Any plans given are not to scale. Any measurements/areas are estimates only and may vary. Prospective buyers are responsible for making their own enquiries and satisfying themselves, by inspection or otherwise as to the correctness of each of the statements in this document. Glenveagh Homes Ltd may make changes to design, features, finishes and specifications. The finished home may therefore vary from the information provided. Information about transport and local amenities is provided as a guide only and may be subject to change. Please refer to your contract pack (if applicable) for further information on anything not covered by this document. Glenveagh Homes Ltd does not authorise the Agent(s) or its staff to make or give any representation or warranty in respect of this development. All statements contained in this document are made without responsibility on the part of Glenveagh Homes Ltd.





Discover our full range of developments at:

glenveagh.ie

