

Riverside Manor

KILCULLEN • CO. KILDARE



5

Reside in the beautiful town of Kilcullen

Riverside Manor is a unique, well established residential development in the heart of the picturesque town of Kilcullen in County Kildare.

Residents of Riverside Manor can enjoy Kilcullen's abundant River Liffey walks and its famed Canoe Club, both located on their doorstep, whilst the town offers families an abundance of local amenities.

This is a wonderful opportunity to obtain a substantial home in an enviable location that is ideal for modern family living.






























Abundant amenities and facilities

There are several high-quality eateries within walking distance including a number of renowned gastro pubs. The town is also home to various craft and artisan shops.

The highly regarded Cross & Passion College for secondary students and St Brigrid's National School are both centrally located in the town.

Kilcullen GAA Club offers families community based activity whilst the town also boasts local tennis, boxing and badminton clubs as well as its own Pitch & Putt course.





M9 Connectivity

Quick and easy access to the M9 connects the excellent shopping towns of Naas and Newbridge, home of the Whitewater Shopping Centre. Ireland's leading luxury shopping destination, Kildare Retail Village, is also located close by.

For the equine enthusiast, the world class racecourses of The Curragh, Naas and Punchestown are all within a 15-minute drive and the National Stud and Japanese Gardens, both located in nearby Kildare town, are among Ireland's most visited attractions.







Everything on your doorstep

4 Kilcullen Boxing Club

5 Kilcullen AFC

6 Kilcullen Tennis Club

7 Kilcullen Canoe Club

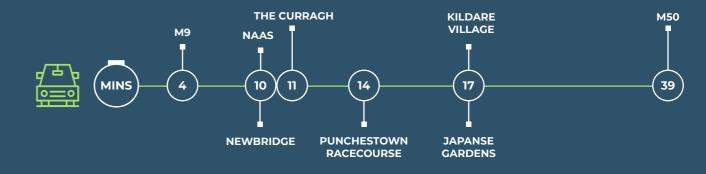
Local Schools

8 St Brigrids National School 9 Early Learning 10 Wobblers and Toddlers 11 Cross & Passion College 12 Kidz Academy Creche

13 The Hideout Gastro Bar 14 The Spout Bar 15 Bardons 16 An Tearman Coffee Shop 17 McTermans Bar 18 Fallons Bar & Cafe 19 O'Connells Pub 20 Kings Garden 21 Eskimo Pizza 22 East Garden Chinese

Local Shopping

23 Daybreak24 Applegreen25 Eurospar









DRIVE TO
NEWBRIDGE
TRAIN STATION
PROVIDING A
TRAIN SERVICE
TO DUBLIN



Development Specification





MODERN STRUCTURE

- Precision manufactured steel framed homes.
- External walls designed with a low maintenance insulated render for a clean appearance.

ENERGY EFFICIENCY

- High levels of efficient insulation in walls, floors and roofs.
- High levels of air tightness will provide excellent heat retention.
- · All homes to have a BER A2 rating.
- Solar power available with roof-mounted 300W PV panels at extra cost.

ELECTRICAL TOUCHES

- · Ample light and power points strategically located throughout.
- Contemporary switches and sockets, complemented by pendant light fittings in each room.

EXCELLENT HEATING

 Central heating system powered by a state-of-the-art air source heat pump.

INTERIOR SIMPLICITY

- · Walls and ceilings painted throughout for a welcoming atmosphere.
- Internal four-panel doors and red deal timber stairs and handrails.

PRACTICAL WARDROBES

 Contemporary built-in bedroom wardrobes in all bedrooms with assorted storage and hanging options.

FUNCTIONAL KITCHENS

- Practical kitchen designs with shaker doors, laminated worktops and tiled splashbacks.
- Fully fitted A-rated energy-efficient appliances, including an electric hob, oven, extractor fan, fridge/freezer and dishwasher.



WINDOWS

 High-performance A rated doubleglazed windows and patio doors framed in uPVC.

BATHROOMS

- · Bathrooms designed with contemporary quality sanitary ware.
- Tiling to floors and wet area walls, along with fitted mirror.

PARKING CONVENIENCE

• Each residence includes a dedicated parking space.

GENEROUS GARDENS

• Expansive rear gardens featuring seeded lawns, extending your living space.

NATURAL EXTERNAL SPACES

· Generous public open spaces along the banks of the River Liffey.

PEACE OF MIND GUARANTEE

 Every unit is covered by HomeBond's 10-year Structural Guarantee Scheme, providing peace of mind in your new home.



Site Layout

Riverside Manor presents a diverse array of housing options, including single-family homes, duplexes and apartments, ensuring there's something to suit everyone's preferences and requirements.

Whether you're seeking a new home for your growing family, a convenient and generous duplex layout, or the ease of apartment living, Riverside Manor offers the perfect solution to accommodate all lifestyles and needs.

990 999 5

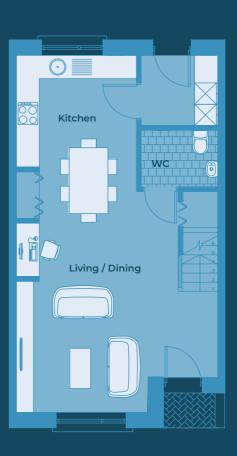


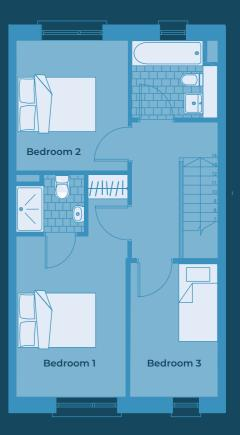




House Type 1

Three Bedroom House Semi detached & terraced 1108.68 sq.ft. / 94 sq.m.





GROUND FLOOR

FIRST FLOOR

JOINT SELLING AGENTS



PSRA Licence Number: 001314

t: +353 1 496 7574 e: riverside@dmpc.ie w: dmpc.ie



PSRA Licence Number: 001057

t: +353 (0)45 866466 e: info@sfor.ie w: sfor.ie









Note, the particulars detailed in this brochure are for the purposes of representing the development only. Visual representations, finishes, layouts and/or scales may be approximate or representative of the development rather than exact specifications of any actual unit. The developer reserves the right to make alterations to the design and specification in the overall interest of the development.