For Sale

Asking Price: €650,000





Shonan
Barnbawn Road
Glenealy
County Wicklow
A67 YH11

--View & Make offers directly on MySherryFitz.ie--



MySherryFitz.ie





Standing proud on c1.1 acres of mature gardens and nestled behind lovely stone walls, 'Shonan' is a fabulous family home located on the outskirts of the pretty village of Glenealy. Set in a private cul de sac of just 3 houses, this fine detached bungalow provides all the space a growing family would need!

Internally, the property boasts spacious accommodation with three fine reception rooms and five double bedrooms, 4 of which are en suite. Whilst the bathrooms could benefit from some modernisation, the living accommodation is bright and airy and there is underfloor heating throughout the entire property. The fully equipped kitchen is located to the rear of the property and overlooks the sheltered south easterly facing garden.

Externally there is parking for at least four cars with the added benefit of a detached double garage. The impressive gardens are bordered by a variety of mature trees making it very private indeed and the sunny south easterly aspect is sure to please all sun lovers! 'Shonan has the makings of a wonderful family home and is sure to appeal to many.

Glenealy is a quaint village located between Ashford and Wicklow Town. The area is well serviced by schools, shops, transport networks, sports clubs and leisure facilities. There are many scenic walks, bike and horse-riding trails in the area including Carrick Mountain and the Black Hill. Glenealy is a 5-minute drive from the M11 making it ideal for purchasers that commute to Dublin.





Accommodation:

Entrance Hall 2.48m x 5.70m (8'2" x 18'8"): Spacious entrance hallway with tiled flooring and large hot press off.

Living Room 5.89m x 4.97m (19'4" x 16'4"): Lovely bright room with windows to both sides allowing for plenty of natural light. Wood flooring and spotlights feature, and French doors open out to the mature garden.

Kitchen Breakfast Room 6.47m x 3.18m (21'3" x 10'5"): Large kitchen located to the rear of the property with a wide range of wall, floor, and display units. There is ample countertop space for food prep and a sink unit and tiled splashback also feature. An integrated electric oven and chrome cooker hood feature along with spotlights and a terracotta tiled floor. There is access to the mature gardens and a utility room located off.

Utility Room 3.18m \times 1.79m (10'5" \times 5'10"): Located off the kitchen with plumbing in place for a washer and dryer. There is a range of storage cupboards, and a sink unit also features, a door gives access to the garden.

Dining Room 3.98m x 3.98m (13'1" x 13'1"): Ideal room for entertaining guests with tiled flooring and French doors to garden.

Study 4.97m \times 2.37m (16'4" \times 7'9"): Located off the hallway and for use as a home office with tiled flooring, spotlights and a range of fitted shelving.

Bedroom 1 4.64m x 4.54m (15'3" x 14'11"): Very spacious double room with wood flooring, spotlights and an attractive bay window overlooking the gardens.

Walk in wardrobe 4.20m x 1.90m (13'9" x 6'3"): Wood flooring and fitted shelving.

En Suite Bathroom 4.27m x 1.94m (14' x 6'4"): Fully tiled with a large walk-in shower, floating whb and wc.

Bedroom 2 5.27m \times 3.10m (17'3" \times 10'2"): Double room with tiled flooring.

En Suite 1.74m x 1.54m (5'9" x 5'1"): Tiled flooring, pump shower, we and whb.

Bedroom 3 $3.97\text{m} \times 3.40\text{m}$ (13' x 11'2"): Double room with tiled flooring.

En Suite 2.34m x 1.72m (7'8" x 5'8"): Tiled flooring, pump shower, we and whb.

Bedroom 4 3.91m x 3.40m (12'10" x 11'2"): Double room with tiled flooring.


En Suite 2.28m x 1.72m (7'6" x 5'8"): Tiled flooring, pump shower, we and whb.

Bedroom 5 $3.98m \times 3.16m (13'1" \times 10'4")$: Double room with tiled flooring.

Family Bathroom $4.00 \, \text{m} \times 2.28 \, \text{m} (13'1" \times 7'6")$: Sunken jacuzzi bath and fully tiled to walls and floor with spotlights to ceiling, wc and floating whb.







Special Features & Services:

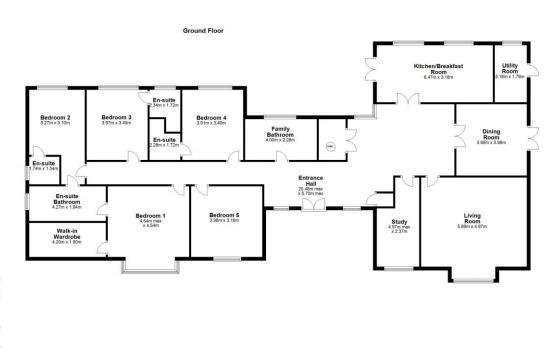
- 1.1 acres of mature gardens
- Ample parking
- Fully alarmed
- Air to water underfloor heating
- Private cul de sac of just 3 houses
- Double detached garage
- Block built storage shed.
- Spacious living accommodation
- Sunny south easterly aspect


Directions:

A67 YH11

BER: BER B1, BER No. 108025263







NEGOTIATOR



Sherry FitzGerald Catherine O'Reilly
1 Bridge Street Arcade, Fitzwilliam
Square, Wicklow Town

0404 66466 info@sfcatherineoreilly.ie



CONDITIONS TO BE NOTED: A full copy of our general brochure conditions can be viewed on our website at http://www.sherryfitz.ie/terms or can be requested from your local Sherry FitzGerald office. We strongly recommend that you familiarize yourself with these general conditions. PSRA Registration No. 003161