

B L E S S I N G T O N CO. WICKLOW

A VIE ME

Make a home in an unbeatable location at Sorrel Wood in the heart of Blessington,

As a place to call home. Blessington is simply second to none and is the setting of exceptionally designed homes at Sorrel Wood.

Nestled at the foothills of the Wicklow mountains and next to the stunning Blessington Lakes, Sorrel Wood is designed to make the most of its natural setting and rich heritage. From the location and landscaping to the home design and interior finishes, every element is considered to enrich the lives of the people who live here.

With a choice of 2, 3 and 4 bedroom homes, Sorrel Wood is ideal for homebuyers looking to make a home in a superb location.




Life in Blessingtor

One of the biggest attractions of Sorrel Wood is the lifestyle it has to offer.

Living next to the town of Blessington and only minutes away from a lakeside walk or hillside ramble, you have every amenity you need to support a happy and balanced life - right on your doorstep.





Amenities at a glance

SHOPPING


You have plenty of choice when it comes to shopping with a range of supermarkets including Dunnes Stores, ALDI and SuperValu as well as local shops such as Harvest Fare health store and Wonca's Sweet Shop, to name a few.

A little further afield, Naas Town Centre is just a 15-minute drive away and Avoca, Rathcoole is 20 minutes. You can reach both Dundrum Town Centre and Kildare Village within 30 minutes and Liffey Valley within 35 minutes.

SCHOOLING

For families, there are a number of crèches, Montessori and primary schools nearby such as Blessington Educate Together, St. Mary's Junior National School and Blessington No. 1 School.

For secondary schools, Blessington Community College is within walking distance while Cross and Passion College, Naas CBS and Naas Convent offer school bus services.



SOCIALISING

When it comes to going out and socialising, Blessington has an established café culture with coffee shops such as Crafternoon Tea, the Moody Rooster Café, VDA Coffee and Brew Twenty One.

At The Avon, there's a selection of food trucks as well as Walker's Café and the Library Bar. If you like Asian cuisine, there's Lemon Tree and fans of Indian food will love Spice Village. For a taste of Italy, you also have San Patrizio. Blessington also has several pubs including Hennessy's, Miley's, Murphy's, and the West Wicklow House.

THE GREAT OUTDOORS

Thanks to the incredible location, you're spoilt for choice when it comes to leisure time. On Blessington Lakes you can enjoy kayaking and sailing whilst a scenic walk around Blessington Greenway takes you along the southern shore to Russellstown Bay next to the historic Russborough House.

Nearby, Glen Ding Woods has a walking trail through deciduous and coniferous forest to a hill top with spectacular views of the lakes and surrounding countryside.

For the more adventurous, The Avon has lots of fun activities such as abseiling and climbing. And for golfers, Tulfarris Hotel Golf Club has an 18-hole championship golf course overlooking the lakes.

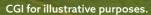




ART AND CULTURE

If you appreciate art and architecture, you'll enjoy Russborough House. Dating back to the mid 1700s, it is considered to be one of the most beautiful examples of Palladian architecture in Ireland. Open to the public, there are guided tours of the house and private art collection. Set in 200 acres with views of Blessington Lakes, there is lots to explore including an 18th century walled garden, parklands and walking trails.





St. 10705

100

Ideally located, Sorrel Wood has access to convenient transport links so everything is within reach.

BY CAR

25km from Dublin City Centre, Sorrel Wood is within easy reach via the N81. A 20-minute drive gives you access to the M50 with all of its national links and Dublin Airport is a 45-minute commute.

BY BUS

The area is serviced by Dublin Bus route 65 going to Dublin City Centre. Bus Éireann route 132 goes from Dublin to Bunclody whilst a weekly service extends to Wexford and Rosslare Europort.

BY TRAIN

On weekdays, the 884 bus route connects Blessington to Sallins and Naas Railway Station. Trains run daily and arrive in Dublin Heuston Station within 30 minutes.

⇔ 45 minutes by car to Dublin Airport

⇔ 45 minutes

⇔ 15 minutes



Landscaping

Known as the Garden of Ireland. the unspoilt beauty of Wicklow and Blessington is the stunning backdrop to Sorrel Wood.




Central to the overall landscaping design is to protect and enhance the natural landscape for the whole community of Blessington to enjoy for generations to come.

A scenic walking trail will be created to link Glen Ding Woods with a brand new Town Park for Blessington, which will include beautiful green spaces, a playground, an informal playing pitch, a fitness trail, 2 tennis courts and a bowling green. Having such great facilities on your doorstep makes it easy to enjoy the great outdoors and stay healthy and active.

Located on what was once the site of Downshire House, the remains of the house along with original stone walls, historic hedgerow and boundary railings have been preserved and will be incorporated into the design of the Town Park.

The Town Park will link to Sorrel Wood where the landscaping will continue with a necklace of smaller open spaces surrounded by native trees and pockets of ornamental and wildflower planting.

Every element is designed to help you live a happy and balanced life, connected to nature and your new community.



Homes at Sorrel Woo

Sorrel Wood offers a choice of exceptionally designed 2, 3 and 4 bedroom terraced, semi-detached and detached homes

Homes are eligible for the Help to Buy Incentive, First Home Scheme and a Green Mortgage.



(14)



Sorrel Wood, Blessington

Built for Modern Living





Homes at Sorrel Wood have excellent kerb appeal with high quality brick and render facades and paved driveways. Front gardens feature attractive evergreen hedging while garden beds have a mix of pollinator friendly planting and ground cover plants.


Sorrel Wood, Blessington



All homes at Sorrel Wood are built for comfort and energy efficiency, and are BER A2-rated. High-performance doubleglazed windows and high levels of airtight insulation throughout reduces heat loss and saves on energy. Light fittings are all energy saving LED and heating is zonecontrolled using an air-to-water heat pump system. All designed to be kinder to the environment - and your pocket.







Sorrel Wood. Blessington

Stylishly Designed

Every detail is considered and finished to the highest standard.

Interiors are bright and spacious with wellproportioned rooms, extra height ceilings on the ground floor and large glazed patio doors leading to the private rear garden.

The contemporary kitchens come with fully integrated dishwasher, cooking and fridge/ freezer appliances. A separate utility room with fitted countertop provides a neat space for a washing machine and dryer. Bathrooms and ensuites have high quality tiling and heated towel rails.





The overall style is classic and timeless, with a contemporary twist. The attention to detail is excellent with impeccable wood and paint finishes throughout. Shaker style wardrobes are fitted in double bedrooms and a pull-down ladder gives easy access to attic storage.

All homes are wired for high-speed fibre broadband and ready for connection to Siro and Virgin services.

Everything you need for relaxed, modern living.



Site Map



2 bedroom

Mid Terrace F1 90.9 sq m / 979 sq ft

regarded as a representation.

any queries.

Semi-Detached (side entry) A3S 139.7 sq m / 1,503 sq ft



The Site Plan is intended for illustrative purposes only. Construction and landscaping details are subject to change in the course of development. Trees, planting and the open areas shown are indicative only and the final number and location may vary. Cairn Homes PLC reserve the right to alter the layout, landscaping and specifications at any time without notice. The Site Plan does not constitute or form part of an offer or contract nor may it be

Please note that all mid terrace house types will have their own private bin stores to the front of their house. Please speak to the Selling Agent with



Sorrel Wood, Blessington



Floor Plans



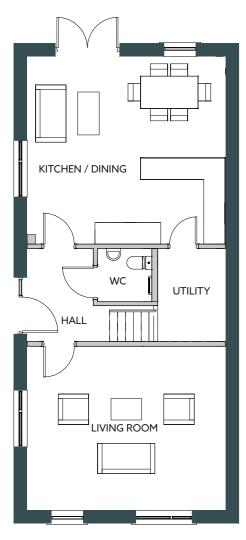
4 Bedroom Semi-Detached c. 138.1 sq m / 1,486 sq ft

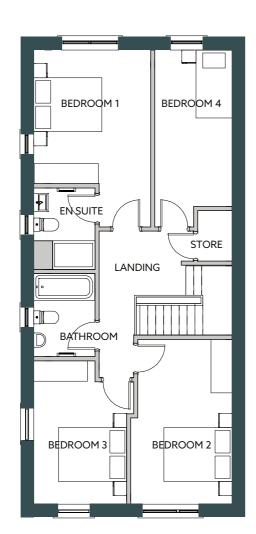


Please note: A mirrored version may apply depending on location within the scheme, please speak to the Selling Agent for clarification. Floor plans, room areas and dimensions are indicative only and subject to change. In line with our policy of continuous improvement we reserve the right to alter the layout, building style, landscaping, and specifications at anytime without notice.

HOUSE TYPE A3

4 Bedroom Semi-Detached (side entry) c. 139.7 sq m / 1,503 sq ft





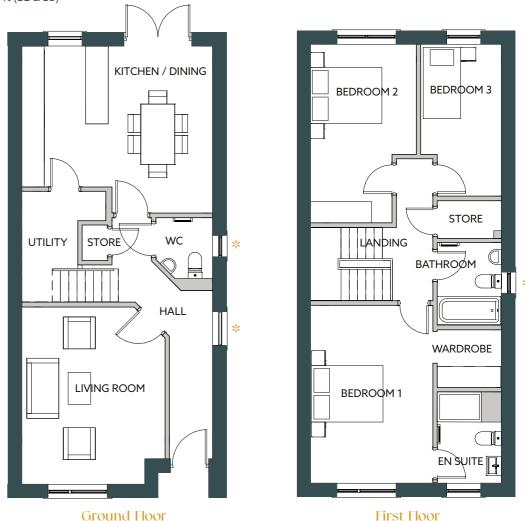
Ground Floor

First Floor

HOUSE TYPE A3S

3 Bedroom Mid Terrace / End Terrace / Semi-Detached

117.2 sq m / 1,262 sq ft (B1) 116.4 sq m / 1,253 sq ft (B2 & B3)



*Note: Windows in end terrace and semi-detached.

Please note: A mirrored version may apply depending on location within the scheme, please speak to the Selling Agent for clarification. Floor plans, room areas and dimensions are indicative only and subject to change. In line with our policy of continuous improvement we reserve the right to alter the layout, building style, landscaping, and specifications at anytime without notice.

Please note: A mirrored version may apply depending on location within the scheme, please speak to the Selling Agent for clarification. Floor plans, room areas and dimensions are indicative only and subject to change. In line with our policy of continuous improvement we reserve the right to alter the layout, building style, landscaping, and specifications at anytime without notice.

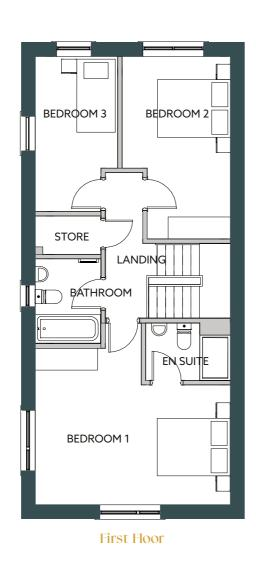
HOUSE TYPES B1, B2, B3

Ground Floor

3 Bedroom End Terrace / Semi-Detached (side entry) c. 118 sg m / 1,270 sg ft

KITCHEN / DINING WC UTILITY F HALL LIVING ROOM

Ground Floor

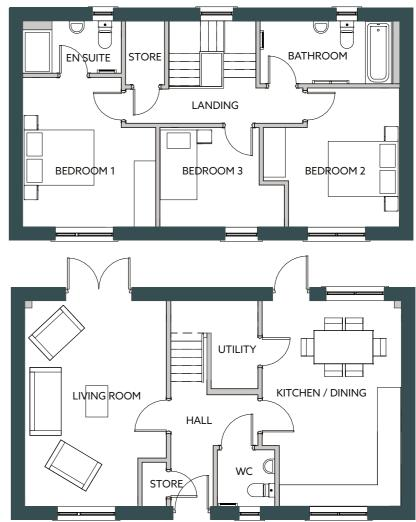


HOUSE TYPE B2S, B3S

5 Bedroom Semi-Detached c. 114.3 sg m / 1,230 sg ft



Ground Floor



Please note: A mirrored version may apply depending on location within the scheme, please speak to the Selling Agent for clarification. Floor plans, room areas and dimensions are indicative only and subject to change. In line with our policy of continuous improvement we reserve the right to alter the layout, building style, landscaping, and specifications at anytime without notice.

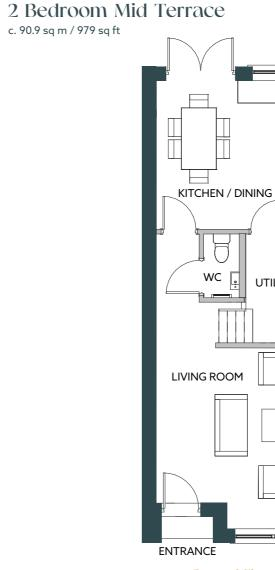
Please note: A mirrored version may apply depending on location within the scheme, please speak to the Selling Agent for clarification. Floor plans, room areas and dimensions are indicative only and subject to change. In line with our policy of continuous improvement we reserve the right to alter the layout, building style, landscaping, and specifications at anytime without notice.

(32)

HOUSE TYPE C3

3 Bedroom Detached Bungalow c. 96.8 sq m / 1,041 sq ft

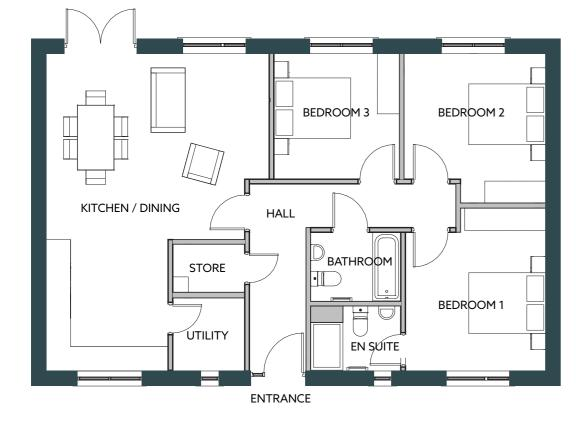




Please note: A mirrored version may apply depending on location within the scheme, please speak to the Selling Agent for clarification. Floor plans, room areas and dimensions are indicative only and subject to change. In line with our policy of continuous improvement we reserve the right to alter the layout, building style, landscaping, and specifications at anytime without notice.

Ground Floor

Please note: A mirrored version may apply depending on location within the scheme, please speak to the Selling Agent for clarification. Floor plans, room areas and dimensions are indicative only and subject to change. In line with our policy of continuous improvement we reserve the right to alter the layout, building style, landscaping, and specifications at anytime without notice.



HOUSE TYPE F1



Ground Floor

First Floor

Features and Specifications

EXTERNAL FEATURES

- High quality brick and render facades
- UPVC high-performance double-glazed windows with low U-Value for energy efficiency.
- Engineered timber front door with multi • point locking system
- Large, glazed patio doors to private rear • gardens
- Side passage gate (where applicable)
- Paved front driveways to accommodate parking (where applicable)
- Seeded gardens with dividing fence •

ENERGY EFFICIENCY

- A2 BER energy rating
- Highly insulated airtight design
- Whole house Mechanical Extract Ventilation (MEV) system for control of the dwelling ventilation requirements
- High levels of roof, wall, and floor insulation
- Heat pump with dual zone controls •
- Internal pipe insulation to reduce heat loss •
- Energy saving LED light fittings

(36)

SECURITY & SAFETY

- Smoke detectors fitted throughout (mains powered with battery backup)
- Safety restrictors provided on upper floor windows

MEDIA & COMMUNICATIONS

- Wired for high-speed broadband (Cat 6)
- Telephone/data points in living room
- Main infrastructure installed to accommodate Siro and Virgin

ELECTRICAL

- Generous provision of lighting and power points
- Future proofing for electric car charging point to on- and off-curtilage car parking spaces

BATHROOMS & ENSUITES

- Contemporary shower enclosure, complete with pressurised water supply and fitted shower doors
- and ensuites
- High quality sanitary ware

HEATING

- Energy efficient heat pump provided utilising panel radiators
- Time and temperature zone control provided
- Pressurised hot & cold water

KITCHENS & UTILITY ROOMS

- Superb contemporary designed kitchens
- Stainless steel sink and mixing tap

- High guality tiling to floors and wet areas in bathroom and ensuite
 - Heated towel rails in all bathrooms

- Fully integrated dishwasher, cooking,
 - and fridge/freezer appliances
- Separate utility/storeroom with
- countertop provided along with space
- for washing machine and dryer

INTERIOR FINISHES

- Extra height ceilings at ground floor
- High quality painted doors
- Contemporary grooved architrave and skirting
- Brushed satin finish ironmongery
- Internal smooth finish painting throughout
- Superior quality internal joinery
- Pull-down attic ladder fitted to all houses

WARDROBES & STORAGE

• Shaker style fitted wardrobes in all double bedrooms

WARRANTY COVER UNDER HOMEBOND

• 10yr structural insurance and 5yr defects and equipment insurance.







Blessington and the site of Sorrel Wood are steeped in history with a rich heritage dating back to the early Bronze Age.

Before development began, Cairn commissioned an excavation of the site by IAC Archaeology which uncovered many interesting artefacts telling us so much about the history of the area and the people who lived there.



Timeline & Findings

The artefacts found in Sorrel Wood are being recorded and will be preserved for future research at the National Museum of Ireland.

2400 BC (LATE NEOLITHIC)

2400-800 BC (EARLY BRONZE AGE)

Artefacts found: flint knives, hide scrapers and shards of broken decorated pottery.

1673

Downshire House was built comprising a two story brick mansion with a geometric designed landscaped formal garden.

500 - 1100 AD (EARLY MEDIEVAL PERIOD)

Artefacts found:

A yellow glass bead, twelve lignite bracelets and a decorated bone comb.

Spindle whorls and bone needles to make wool and clothing.

Iron fragments to make metal objects and tools.

Quern stones and kilns to process their own cereal grains.

1798

Downshire House was burnt down during the rebellion of 1798 and was never rebuilt.

Excavations found:

the footprint of Downshire House, some of the geometric garden features and artefacts such as a wine glass, shards of window glass, clay pipes and a variety of bone and metal buttons.

Supports for First Time Buyers

To help first time buyers (and other qualifying home buyers) achieve their dream of owning their own home, homes at Sorrel Wood will be eligible for two government support schemes - Help to Buy Incentive, which helps first time buyers with their deposit and First Home Scheme, which is a shared equity scheme.

As all homes are A2 BER energy rated, buyers can also apply for a Green Mortgage, which offers a lower interest rate for more energy efficient homes.









Visit cairnhomes.com for more information.









Built for Good

Living, breathing spaces, built for the present, designed for our shared future.



Since 2015, Cairn has been building a future for good for everyone.

Cairn homes are built to exceed expectations. All homes are A-rated, energy efficient and set in prime locations, with world-class design, planning and innovation central to every development.

At Cairn, every element is considered. From the outstanding design and biodiverse landscaping, to our customer care service and community-building activities. It is the attention to detail in all of these combined elements that make a Cairn neighbourhood one that you can be proud to live in.

People First

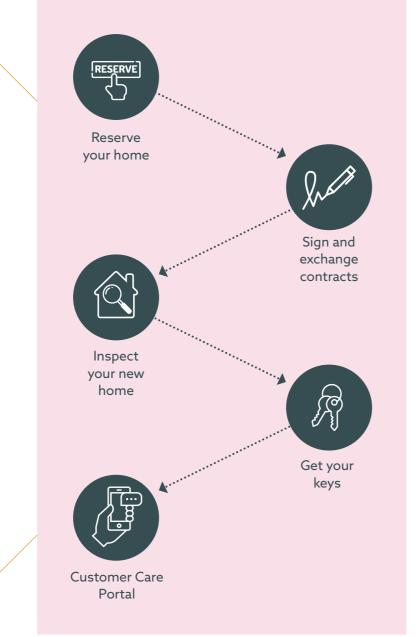
Buying a home is an exciting milestone in everyone's life and we want to make the entire experience as smooth as possible. From viewing our show homes right through to moving in day and beyond, our dedicated Customer Team are here to help you every step of the way.

Customer Care Portal

Your homebuying journey will also benefit from our unique online Customer Care Portal where you can login to access important information about your new home such as; operating manuals, warranties, maintenance information, and FAQs.

Cairn customer support doesn't end when you get your keys. The portal also includes an online customer support service where you can log any queries you may have during the first year of moving into your new home.

With notifications of events and news about your new neighbourhood also posted, this portal will be a great online resource for years to come.









Built For Good

SORRELWOOD.IE

The information in this document including any plans, descriptions, specifications or dimensions in it or separately provided or communicated to prospective buyers are indicative and intended to act as a guide only. Any such information, plans, descriptions, specifications or dimensions (including also any information or details which may be given verbally) should not be relied upon as the basis for any contract and do not constitute any statement of fact or any representation or warranty. Any plans given are not to scale. Any measurements/areas are based on approximate gross internal areas (from internal block work excluding all internal finishes). They are estimates only and may vary. It should also be noted that Cairn Homes PLC may make changes to design, features, finishes and specifications. The finished home may therefore vary from the information provided. No employee or representative of Coonan Property has the authority to bind Cairn Homes PLC in any way or to make or give any representation or warranty in relation to this development or any part of it. All enquiries to Coonan New Homes.



Tel: 045 832 020 PSRA No. 003764