

MEADOW MILL

ATHY, CO. KILDARE

NEW 2, 3, and 4 BEDROOM A-RATED FAMILY HOMES



















Welcome to Meadow Mill

Quantum, together with Coonan New Homes are delighted to present a chance to live in one of South Kildare's most impressive new communities. Meadow Mill is an exciting housing development nestled within the welcoming town of Athy. This riverside town is a family favourite and has all amenities needed to enjoy life to the fullest.

Meadow Mill meets the needs of families of every size with spacious homes for the first-time buyer, growing or downsizer family. Quantum Homes know what people need, and work hard to provide sleek, stylish homes for every new owner.







Commuting Made Easy

Meadow Mill, Athy, has everything you need including a great transport network in the area. Meadow Mill's proximity to the M7 and M9 are a big advantage, with travel times to Dublin Airport and Dublin City Centre in under one hour. There are regular bus routes to local towns throughout Kildare and into Dublin. Church Road train station also provides great rail services for commuters. It is on the Dublin to Waterford line and there is a regular daily service to Heuston Station Dublin, or Carlow, Kilkenny, and Waterford directly.

Athy is a well-connected town that gets people where they want to go, fast. The recent opening of the Athy distributor road is a fantastic addition to the town. The scheme includes a 3.4km road and 5.8km walking and cycling infrastructure diverting traffic from the Main Street.





















At Home in Athy

Athy is a wonderful riverside town which has a fantastic, vibrant community spirit. There are primary and secondary schools for the children, and this is a highly active locality.

Football, rugby, soccer, tennis, and golf, can all be found locally to keep the family busy. For those that like water sports; swimming, angling, and canoeing can also be enjoyed. If you would like to take a breather for a coffee or a spot of lunch, then you won't have to travel more

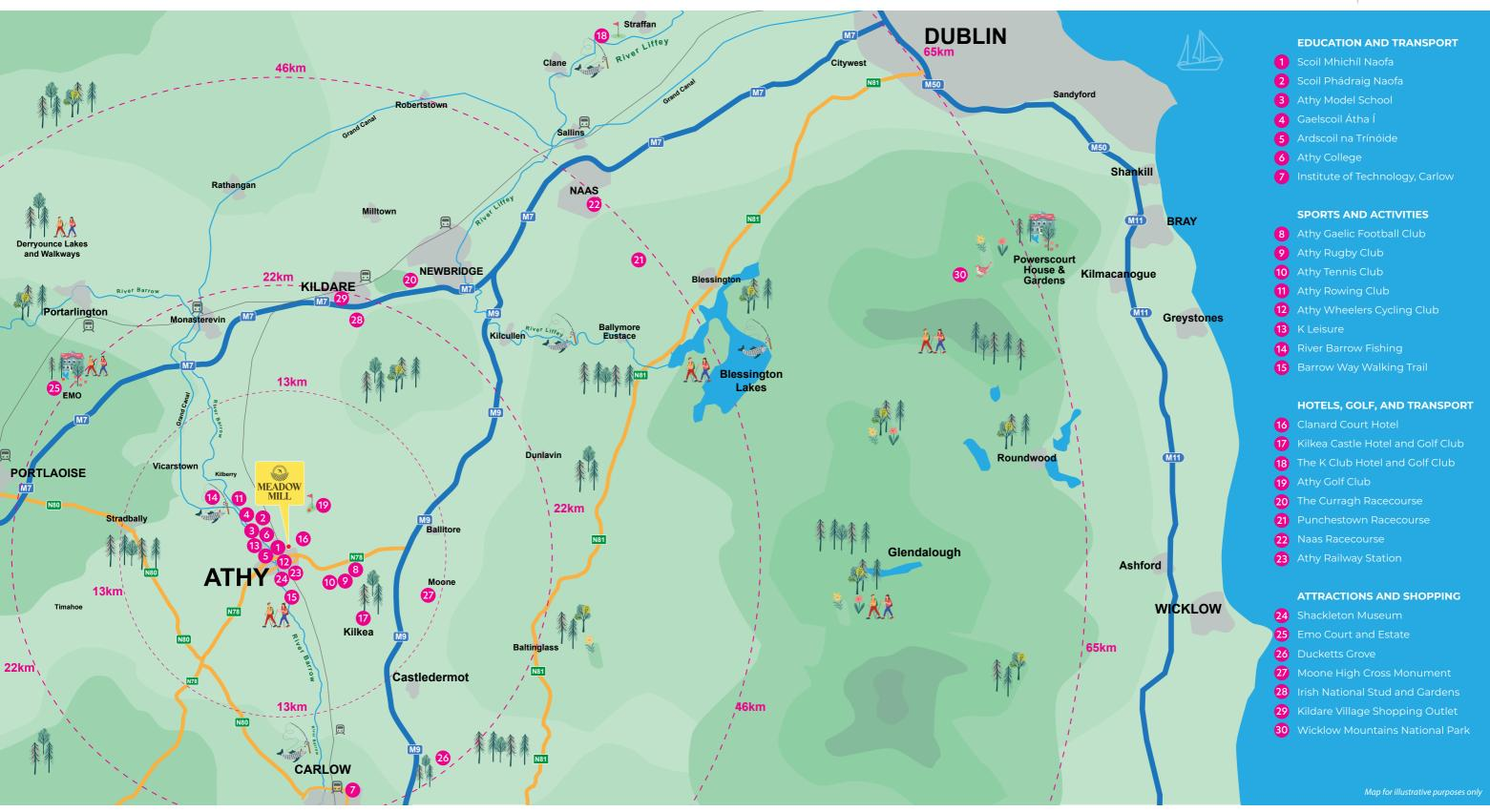
than a few feet. The award winning Clanard Court Hotel, a hugely popular wedding venue is just on the edge of town, stones throw from Meadow Mill. However, should you really like to slow things down, then a gentle stroll along the Barrow Blueway or through the beautiful Kilkea Castle Estate, followed by lunch or afternoon tea in one of the Castle's dining establishments, might be in order.

7



Location











House Types

The Aster

Type G/G1 - 2 bedroom mid and end-terrace house. Approx. 90 sqm / 963 sqft

Tyr

Type F - 3 bedroom semi-detached house. Approx. 100 sqm / 1076 sqft

Th

Type D - 3 bedroom semi-detached house. Approx. 113 sqm / 1220 sqft

Type El - 3 bedroom semi detached house. Approx 114 sqm / 1227 sqft

Type E - 3 bedroom semi detached house. Approx 118 sqm / 1270 sqft

The Ivv

Type B/C - 4 bedroom semi detached house. Approx 114 sqm / 1227 sqft

Type B1 - 4 bedroom semi detached house. Approx 128 sqm / 1,373 sqft

Type A - 4 bedroom detached house. Approx 141 sqm / 1,517 sqft

Type H1/II - 2 bedroom apartment. Approx 74 sqm / 796 sqft

The Bluebel

Type H - 3 bedroom duplex. Approx 100 sqm / 1,076 sqft

The Violet

Type I - 1 bedroom apartment. Approx 50 sqm / 536 sqft







BER A2

ENERGY EFFICIENCY

- All homes are A2-rated and incorporate sustainable and renewable technology resulting in lower energy costs
- TimberFrame structure offering superior thermal & acoustic performance and exceptional levels of air tightness
- Demand controlled ventilation installed in all houses ensuring continual good indoor air quality and saves energy
- High level of insulation incorporated in floors, walls and roof



EXTERNAL FEATURES

- Maintenance free brick & acrylic rendered facades
- PVC Fascia, gutters and downpipes
- Double glazed argon filled windows; uPVC panelled front door with secure locking system; and uPVC French double doors, all by Munster Joinery



INTERNAL FEATURES

- Walls painted throughout in a mid-tone easy neutral paint with ceilings painted in white
- Quality interior joinery to include painted internal doors, contemporary skirting and architraves finished in a complementary colour
- Brushed chrome ironmongery
- Timber staircase with painted finish and varnished timber handrail

Specification



- Fitted wardrobes in master and selected guest bedrooms
- Pull down attic ladder leading to attic space



BROADBAND

• Up to 1 Gb Fibre Broadband to your door



ELECTRICAL and HEATING

- Generous lighting and power points
- Smoke detectors
- TV connection in living and master bedroom
- Air to Water Heatpump thermostatically controlled for maximum comfort
- Demand-controlled ventilation



BATHROOMS and ENSUITE

- Stylish contemporary bathroom, ensuite and guest WC with elegant sanitary ware
- Carefully selected tiles on all bathroom floors and wet areas



KITCHENS

- Superb handcrafted contemporary kitchens with softclose doors
- High quality A-rated appliances including integrated fridgefreezer, oven, dishwasher, hob and hood (subject to Contracts being signed and returned within 21 days)
- Utility room plumbed for washer and dryer



GARDENS

- Concrete driveway with ample parking for two cars where applicable
- Seeded gardens
- Secure timber gate to side with postand panel fencing
- Provisions for the installation of a car charging point where applicable



FIRST HOME SCHEME/ **HELP TO BUY INCENTIVE**

- · Meadow Mill qualifies for the Government Help to Buy Incentive scheme
- A range of homes available within the First Home Scheme cap



GUARANTEE

• All homes come with a 10-year Homebond Warranty











MEADOW MILL

12



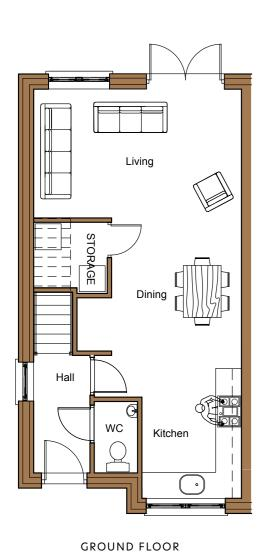


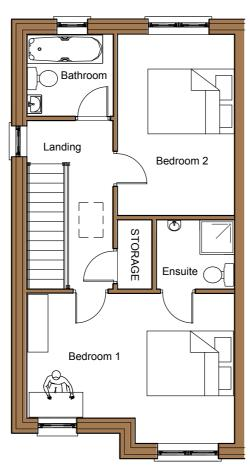
Type G/G1 - 2 bedroom mid and end-terrace house Approx. 90 sqm / 963 sqft





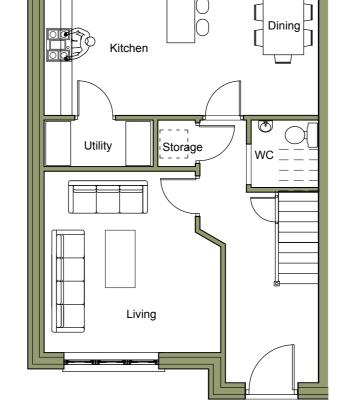
Type F - 3 bedroom semi-detached house Approx. 100 sqm / 1076 sqft

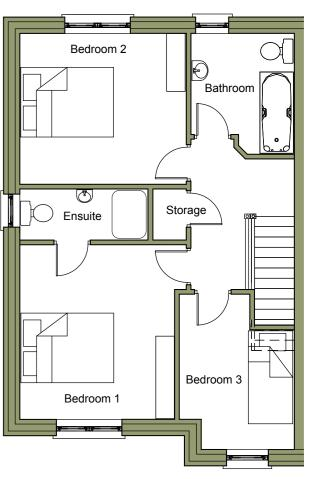




FIRST FLOOR







GROUND FLOOR

FIRST FLOOR

Plans for illustrative purposes only







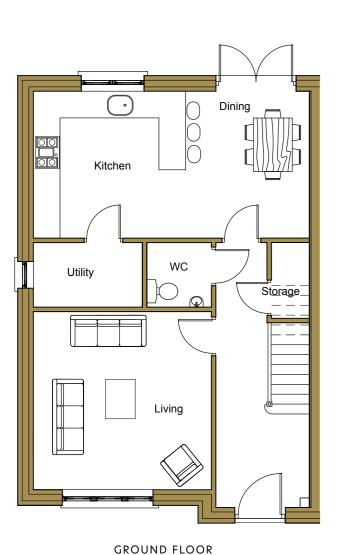


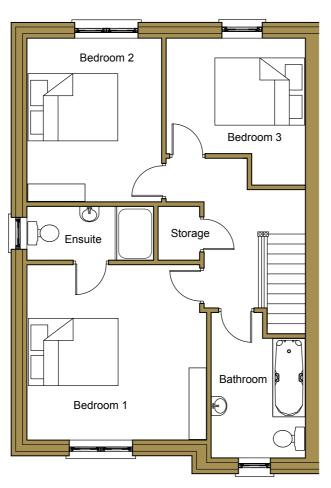
Type D - 3 bedroom semi-detached house Approx. 113 sqm / 1220 sqft



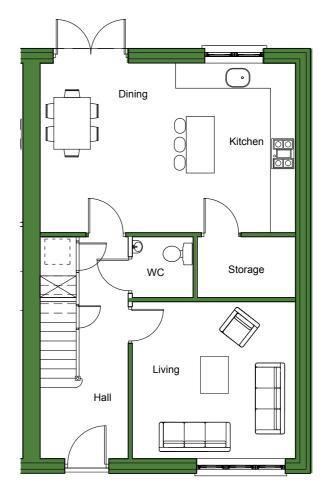


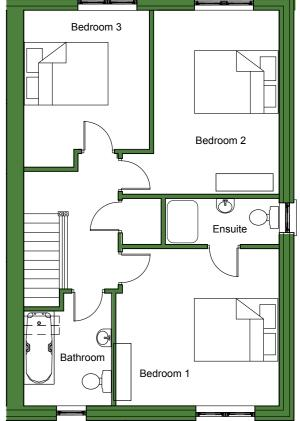
Type E - 3 bedroom semi detached house Approx 118 sqm / 1270 sqft





FIRST FLOOR





GROUND FLOOR FIRST FLOOR

Plans for illustrative purposes only







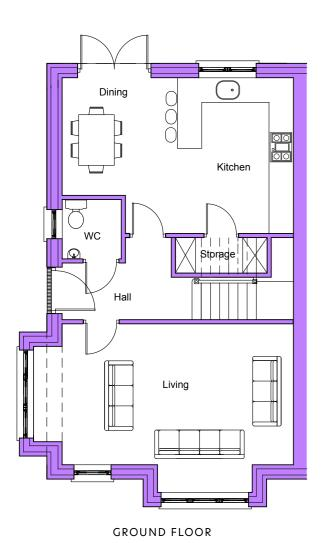


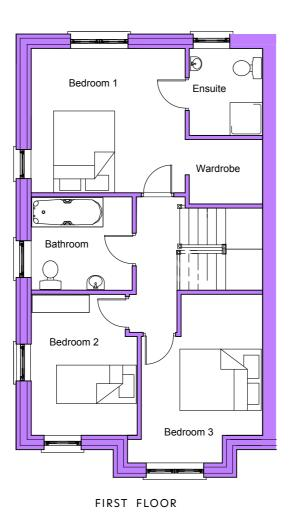
The Dahlia

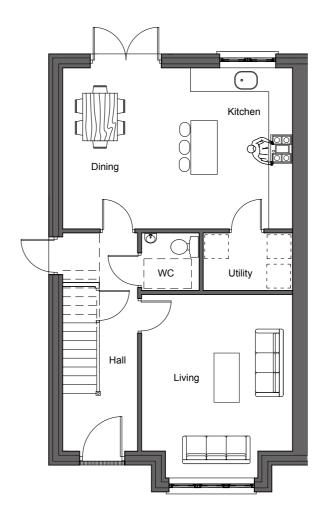
Type E1 - 3 bedroom semi detached house Approx 114 sqm / 1227 sqft

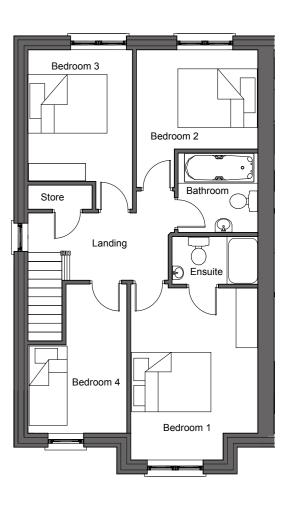












GROUND FLOOR

FIRST FLOOR

Plans for illustrative purposes only





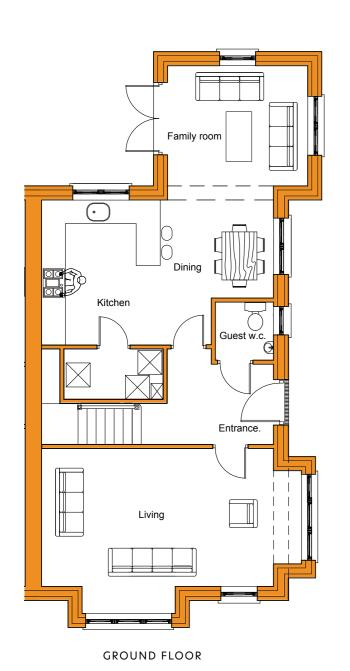


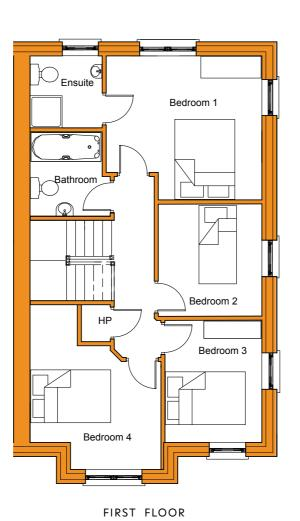
The Hawthorn

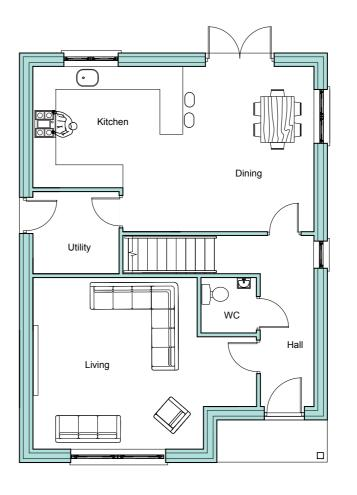
Type B1 - 4 bedroom semi detached house Approx 128 sqm / 1,373 sqft

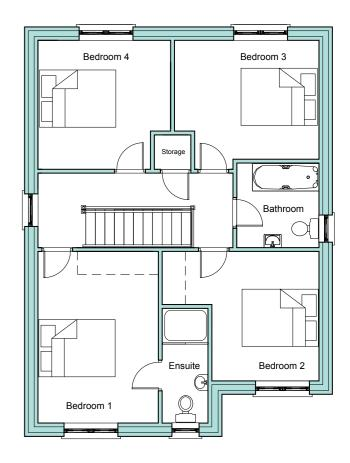












GROUND FLOOR

FIRST FLOOR

Plans for illustrative purposes only







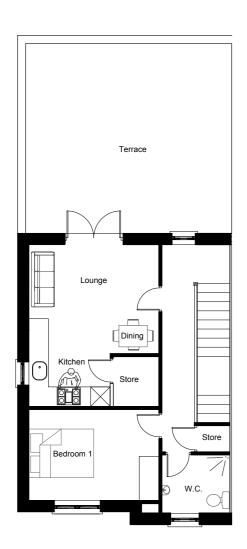
Type I - 1 bedroom apartment Approx 50 sqm / 536 sqft



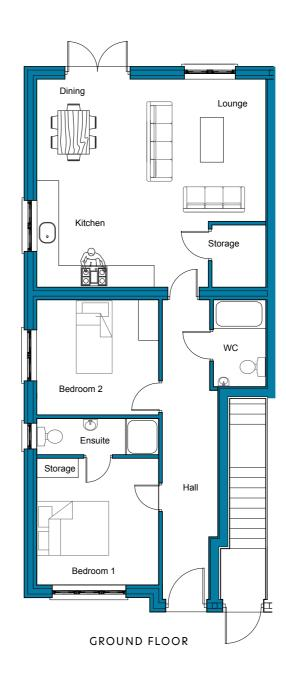




Type H1/I1 - 2 bedroom apartment Approx 74 sqm / 796 sqft



FIRST FLOOR



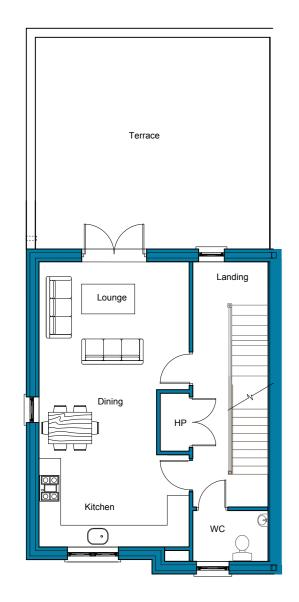
Plans for illustrative purposes only

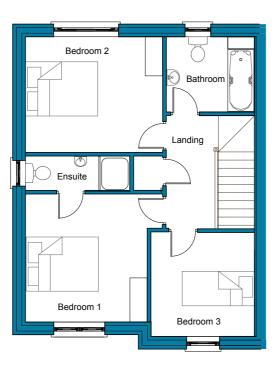




The Bluebell







FIRST FLOOR

SECOND FLOOR







PROFESSIONAL TEAM

Developer Quantum Group

Unit 2 Enterprise Centre,

Kilcock

Quantum Group.ie

Architect Bannon Architecture

Stoneyford, Kilkenny

Solicitors HOS Partners LLP

46 Fitzwilliam Square West,

Dublin 2

Selling Agent

Coonan

Coonan New Homes

Property House, Main Street, Maynooth, Co. Kildare, W23 P766

T: +353 1 6286128

E: info@coonan.com

PSRA No.: 003764

For additional information and registration please visit:

MyMeadowMill.com









These particulars are for guidance purposes only and do not form part of any contract and should not be relied upon as statements of fact. The Vendor, their advisors, or agents shall not be held responsible for any inaccuracies. All maps, measurements and distances stated are approximate and are provided for identification purposes only. Any reference to residential unit measurements estimate approximate Gross Internal Area (GIA), the total area measured from internal block work excluding all internal finishes, which is the commonly accepted method of measurement for residential units. Residential unit measurements have been provided to us by either the relevant architect or client and it should be noted that variation with finished residential unit measurement may occur. Intending purchasers must satisfy themselves as to the accuracy of details given verbally or in written form.